

# EASTWEST PESO MONEY MARKET FUND KEY INFORMATION AND INVESTMENT DISCLOSURE STATEMENT

#### For the Month 29 November 2019

### **FUND FACTS**

Classification:	Peso Money	Net Asset Value per Unit	P1,367.9430
	Market	(NAVPU):	
Launch Date:	1 March 2007	Total Fund NAV:	P341.473 million
Min. Initial Investment:	P10,000	Dealing Day:	Daily, up to 12 noon
Min. Additional	P1,000	Redemption Settlement:	Next banking day from date of
Investment:			redemption
Min. Holding Period:	None	Early Redemption Charge:	Not Applicable
Applicable Tax:	20% Final Tax	Valuation:	Marked-to-Market

#### FEES\*

Trustee Fee:	Custodianship Fee:	External Audit Fee:	Other Fees:
0.020812%	0.00000%	0.00000%	0.000120%
EastWest Bank - Trust Division	HSBC	SGV	

<sup>\*</sup>Ratio of expense to the quarter's average daily net asset value.

# **INVESTMENT OBJECTIVE AND STRATEGY**

The Fund aims to provide its participants with enhanced yields for their short-term liquidity needs by investing in a portfolio of bank deposits with maximum time to maturity of twelve months. The Fund's benchmark is 100% Philippine 30-Day Special Savings Rate (net of withholding tax).

# **CLIENT SUITABILITY**

A client profiling process should be performed prior to participating in the Fund to guide the prospective investor if the Fund is suited to his/her investment objectives and risk tolerance. Clients are advised to read the Declaration of Trust/Plan Rules of the Fund, which may be obtained from the Trustee, before deciding to invest.

The Fund is suitable for investors who:

- Have a conservative risk appetite
- · Are looking for current income over an investment time horizon of at least thirty days

### **KEY RISKS AND RISK MANAGEMENT**

# You should not invest in this Fund if you do not understand or are not comfortable with the accompanying risks.

- Investors may not get back the value of their original investment upon redemption.
- The value of the Fund may rise or fall. You may lose some or all of your investment depending on the performance of the underlying securities. Factors that may affect the performance of these securities include, without limitation, market risks, fluctuations in interest rates, political instability, exchange controls, changes in taxation and foreign investment policies. Some of the key risks associated with the Fund are described below:
  - Inflation risk Potential or actual loss of purchasing power arising from the inability of the Fund's return to keep pace with the rate of increase of the prices of goods and services.
- ❖ THE UIT FUND IS NOT A DEPOSIT AND IS NOT INSURED BY THE PHILIPPINE DEPOSIT INSURANCE CORPORATION (PDIC)
- ❖ THE RETURNS CANNOT BE GUARANTEED AND HISTORICAL NAVPU IS FOR ILLUSTRATION OF NAVPU MOVEMENTS / FLUCTUATIONS ONLY
- ❖ WHEN REDEEMING, THE PROCEEDS MAY BE WORTH LESS THAN THE ORIGINAL INVESTMENT AND ANY LOSSES WILL BE SOLELY FOR THE ACCOUNT OF THE CLIENT
- ❖ THE TRUSTEE IS NOT LIABLE FOR ANY LOSS UNLESS UPON WILLFUL DEFAULT, BAD FAITH OR GROSS NEGLIGENCE

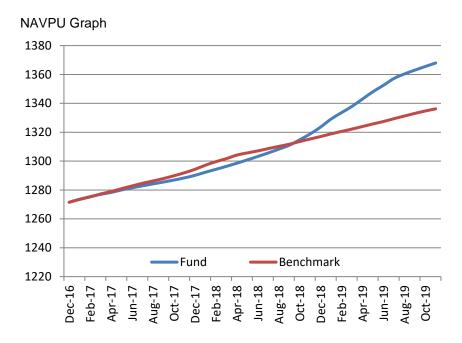
- Credit risk Potential or actual losses arising from inability of borrower to pay principal and/or interest on deposits in a timely manner.
- Reinvestment risk Potential or actual losses from reinvesting interest earnings at a rate lower than the original investment.

These are the principal risk factors which may affect the performance of the Fund. If you would like more information before you invest, please consult the most recent Declaration of Trust (DOT). The rights and duties of the investor are in the DOT.

The Fund aims to prevent loss of principal at all times by staying invested in deposits only.

# FUND PERFORMANCE AND STATISTICS AS OF 29 NOVEMBER 2019

(Purely for reference purposes and is not a guarantee of future results)



NAVPU over the past 12 months				
Highest	1,367.9430			
Lowest	1,319.3985			
Key Statistics				
Weighted Ave. Duration	0.06			
Volatility, Past 1 Year*	0.000040			
Sharpe Ratio**	12.88			
Information Ratio***	14.76			
Portfolio Composition (%)				
Deposits in Own Bank	12.70			
Deposits in Other Banks	87.30			
Total	100.00			

	Annualiz	ed Return			
	1Mo	YTD	3Yrs	5Yrs	
Fund	0.18%	3.36%	3.73%	2.52%	2.13%
Benchmark	0.11%	1.46%	1.59%	1.72%	1.71%

Top Five Holdings (%)	
TD - Other Bank	13.70
TD - Other Bank	13.50
TD - Other Bank	12.94
TD - Other Bank	12.93
TD - Own Bank	12.70

<sup>\*</sup>Volatility measures the degree to which the Fund fluctuates on a daily basis vis-à-vis its average return over a period of time.

### **OTHER DISCLOSURES**

RELATED PARTY TRANSACTIONS. The Fund has deposit placements with EastWest Bank amounting to P43.474 million. The investment outlets were approved by the Board of Directors. All related party transactions are conducted on a best execution and arm's length basis.

OUTLOOK AND STRATEGY. The Fund will maintain its capital preservation mandate by investing mainly in high-yield bank deposits and special savings accounts.

PROSPECTIVE INVESTMENTS. The Fund's prospective investments, depending on availability and market development, may include bank term deposits, and special savings accounts.

<sup>\*\*</sup>Sharpe Ratio is used to characterize how well the return of a Fund compensates the investor for the level of risk taken. The higher the number, the better.

<sup>\*\*\*</sup>Information Ratio measures reward-to-risk efficiency of the portfolio relative to the benchmark. The higher the number, the higher the reward per unit of risk.



# EASTWEST PESO SHORT TERM FUND KEY INFORMATION AND INVESTMENT DISCLOSURE STATEMENT

#### For the Month 29 November 2019

#### **FUND FACTS**

Classification:	Peso Money Market	Net Asset Value per Unit (NAVPU):	P109.2262
Launch Date:	1 June 2016	Total Fund NAV:	P247.539 million
Min. Initial Investment:	P10,000	Dealing Day:	Daily, up to 12 noon
Min. Additional Investment:	P1,000	Redemption Settlement:	Next banking day from date of redemption
Min. Holding Period:	None	Early Redemption Charge:	Not Applicable
Applicable Tax:	20% Final Tax	Valuation:	Marked-to-Market

#### FEES\*

Trustee Fee:	Custodianship Fee:	External Audit Fee:	Other Fees:
0.020829%	0.005114%	0.00000%	0.001945%
EastWest Bank - Trust Division	HSBC	SGV	

<sup>\*</sup>Ratio of expense to the quarter's average daily net asset value.

### INVESTMENT OBJECTIVE AND STRATEGY

The Fund aims to provide its participants liquidity and stable income derived from diversified portfolio of fixed income instruments. The Fund's benchmark is the Bloomberg Philippine Sovereign Bond Index Money Market.

#### **CLIENT SUITABILITY**

A client profiling process should be performed prior to participating in the Fund to guide the prospective investor if the Fund is suited to his/her investment objectives and risk tolerance. Clients are advised to read the Declaration of Trust/Plan Rules of the Fund, which may be obtained from the Trustee, before deciding to invest.

The Fund is suitable for investors who:

- Have a moderate risk appetite
- Are looking for stable income over an investment time horizon of at least thirty days

### **KEY RISKS AND RISK MANAGEMENT**

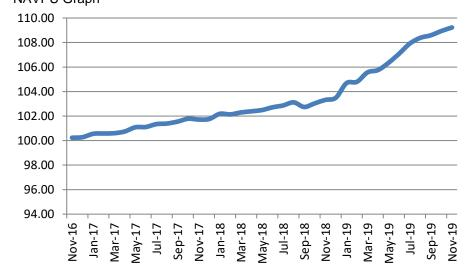
# You should not invest in this Fund if you do not understand or are not comfortable with the accompanying risks.

- Investors may not get back the value of their original investment upon redemption.
- The value of the Fund may rise or fall. You may lose some or all of your investment depending on the performance of the underlying securities. Factors that may affect the performance of these securities include, without limitation, market risks, fluctuations in interest rates, political instability, exchange controls, changes in taxation and foreign investment policies. Some of the key risks associated with the Fund are described below:
  - Market risk Potential or actual losses arising from adverse changes in market prices of securities.
  - Inflation risk Potential or actual loss of purchasing power arising from the inability of the Fund's return to keep in pace with the rate of increase of the prices of goods and services.
  - Credit risk Potential or actual losses arising from inability of borrower to pay principal and/or interest on deposits in a timely manner.
  - Reinvestment risk Potential or actual losses from reinvesting interest earnings at a rate lower than the original investment.

These are the principal risk factors which may affect the performance of the Fund. If you would like more information before you invest, please consult the most recent Declaration of Trust (DOT). The rights and duties of the investor are in the DOT.

• The Fund employs a risk management policy based on duration. Duration measures the sensitivity of NAVpU to interest rate movements. As interest rates rise, bond prices fall. The higher the duration, the more the NAVpU will fluctuate in relation to changes in interest rates.

(Purely for reference purposes and is not a guarantee of future results) NAVPU Graph



Highest	109.2262
Lowest	103.3863
Key Statistics	
Weighted Ave. Duration	0.79
Volatility, Past 1 Year*	0.000795
Sharpe Ratio**	1.60
Information Ratio***	NA
Portfolio Composition (%)	
Cash	44.70
Government Securities	54.48
Corporate Bonds	0.82
Total	100.00
	_
Top Five Holdings (%)	
RTB 3-9	20.56
RTB 3-8	20.31
TD - Other Bank	13.79

13.61

13.61

TD - Other Bank

RTB 5-11

NAVPU over the past 12 months

Cumulative Return					zed Return
	1Mo	YTD	1Yr	3Yrs	5Yrs
Fund	0.26%	5.54%	5.72%	NA	NA
Benchmark****	0.32%	NA	NA	NA	NA

<sup>\*</sup>Volatility measures the degree to which the Fund fluctuates on a daily basis vis-à-vis its average return over a period of time.

# **OTHER DISCLOSURES**

RELATED PARTY TRANSACTIONS. The Fund has deposit placements with EastWest Bank amounting to P24.768 million. The investment outlets were approved by the Board of Directors. All related party transactions are conducted on a best execution and arm's length basis.

OUTLOOK AND STRATEGY. Philippine economy grew by 6.2% in the third quarter, largely due to accelerated public spending. The central bank announced that further policy adjustments this year are unlikely after maintaining policy rates during its November meeting. Monetary authorities are still expected to use accommodative tools as economic growth falls below the government's target. The Fund looks to invest in liquid fixed income securities and maintain portfolio duration within acceptable limits.

PROSPECTIVE INVESTMENTS. The Fund's prospective investments may include securities issued or guaranteed by the Philippine government, tradable securities issued by financial institutions or private corporations, marketable instruments and loans that are traded in an organized exchange, bank deposits, similar collective investment vehicles subject to existing BSP regulations, and such other investment outlets/categories the BSP allow.

<sup>\*\*</sup>Sharpe Ratio is used to characterize how well the return of a Fund compensates the investor for the level of risk taken. The higher the number, the better.

<sup>\*\*\*</sup>Information Ratio measures reward-to-risk efficiency of the portfolio relative to the benchmark. The higher the number, the higher the reward per unit of risk.

<sup>\*\*\*\*</sup>New benchmark approved October 31, 2019



# EASTWEST PESO INTERMEDIATE TERM BOND FUND KEY INFORMATION AND INVESTMENT DISCLOSURE STATEMENT

#### For the Month 29 November 2019

#### **FUND FACTS**

Classification:	Peso Bond Fund	Net Asset Value per Unit (NAVPU):	P2,020.7179
Launch Date:	18 February 2005	Total Fund NAV:	P182.995 million
Min. Initial Investment	P10,000	Dealing Day:	Daily, up to 12 noon
Min. Additional Investment:	P1,000	Redemption Settlement:	Next banking day from date of redemption
Min. Holding Period:	30 calendar days	Early Redemption Charge:	P500 or 0.25% of the amount withdrawn, whichever is higher
Applicable Tax:	20% Final Tax	Valuation:	Marked-to-Market

# FEES\*

Trustee Fee:	Custodianship Fee:	External Audit Fee:	Other Fees:
0.083371%	0.013521%	0.00000%	0.000306%
EastWest Bank - Trust Division	HSBC	SGV	

<sup>\*</sup>Ratio of expense to the quarter's average daily net asset value.

### **INVESTMENT OBJECTIVE AND STRATEGY**

The Fund aims to provide for its participants the potential to earn intermediate-term returns higher than traditional bank deposits. The Fund maintains a total portfolio duration of more than one year to less than three years. The Fund's benchmark is the Bloomberg Philippine Sovereign Bond Index 1-3 Year.

### **CLIENT SUITABILITY**

A client profiling process should be performed prior to participating in the Fund to guide the prospective investor if the Fund is suited to his/her investment objectives and risk tolerance. Clients are advised to read the Declaration of Trust/Plan Rules of the Fund, which may be obtained from the Trustee, before deciding to invest.

The Fund is suitable for investors who:

- Have a moderate risk appetite
- Are looking for capital growth over an investment time horizon of at least three years

# **KEY RISKS AND RISK MANAGEMENT**

# You should not invest in this Fund if you do not understand or are not comfortable with the accompanying risks.

- Investors may not get back the value of their original investment.
- The value of the Fund may rise or fall. You may lose some or all of your investment depending on the performance of the underlying securities. Factors that may affect the performance of these securities include, without limitation, market risks, fluctuations in interest rates, political instability, exchange controls, changes in taxation and foreign investment policies. Some of the key risks associated with the Fund are described below:
  - Market risk Potential or actual losses arising from adverse changes in market prices of securities.
  - Liquidity risk Potential or actual losses arising from the Fund's inability to convert its assets into cash immediately at minimal cost.
  - Credit risk Potential or actual losses arising from inability of borrower to pay principal and/or interest in a timely manner on loans, bonds and other debt securities.

These are the principal risk factors which may affect the performance of the Fund. If you would like more information before you invest, please consult the most recent Declaration of Trust (DOT). The rights and duties of the investor are in the DOT.

• The Fund employs a risk management policy based on duration. Duration measures the sensitivity of NAVPU to interest rate movements. As interest rates rise, bond prices fall. The higher the duration, the more the NAVPU will fluctuate in relation to changes in interest rates.

(Purely for reference purposes and is not a guarantee of future results)

NAVPU Graph



	Annualiz	ed Return			
	1Mo	YTD	1Yr	3Yrs	5Yrs
Fund	0.20%	9.07%	9.22%	3.37%	2.35%
Benchmark****	0.48%	NA	NA	NA	NA

NAVPU over the past 12 months				
Highest	2,020.7971			
Lowest	1,850.9581			
Key Statistics				
Weighted Ave. Duration	2.60			
Volatility, Past 1 Year*	0.001183			
Sharpe Ratio**	2.91			
Information Ratio***	NA			
Portfolio Composition (%)				
Cash	21.16			
Government Securities	77.21			
Corporate Bonds	1.63			
_Total	100.00			
Top Five Holdings (%)				
FXTN 7-61	26.10			
RTB 5-12	20.56			
RTB 5-11	19.55			
TD - Other Bank	13.84			
RTB 3-8	11.01			

<sup>\*</sup>Volatility measures the degree to which the Fund fluctuates on a daily basis vis-à-vis its average return over a period of time.

#### OTHER DISCLOSURES

RELATED PARTY TRANSACTIONS. The Fund has deposits with EastWest Bank amounting to P0.281 million and investments in Cyberzone Properties Inc. 2023 bonds with principal value of P3 million. The investment outlets were approved by the Board of Directors. All related party transactions are conducted on a best execution and arm's length basis.

OUTLOOK AND STRATEGY. Philippine economy grew by 6.2% in the third quarter, largely due to accelerated public spending. The central bank announced that further policy adjustments this year are unlikely after maintaining policy rates during its November meeting. Monetary authorities are still expected to use accommodative tools as economic growth falls below the government's target. The Fund looks to invest in liquid fixed income securities and maintain portfolio duration within acceptable limits.

PROSPECTIVE INVESTMENTS. The Fund's prospective investments include securities issued by or guaranteed by the Philippine government, marketable fixed income securities issued by corporations and traded in an organized exchange, securities issued by or guaranteed by any government of a foreign country or any political subdivision of a foreign country, securities issued by any supranational entity, loans traded in an organized exchange, savings and time deposits in any bank or financial institution, and other tradable investment outlets categories as the BSP may allow.

<sup>\*\*</sup>Sharpe Ratio is used to characterize how well the return of a Fund compensates the investor for the level of risk taken. The higher the number, the better.

<sup>\*\*\*</sup>Information Ratio measures reward-to-risk efficiency of the portfolio relative to the benchmark. The higher the number, the higher the reward per unit of risk.

<sup>\*\*\*\*</sup>New benchmark approved October 31, 2019



# EASTWEST DOLLAR INTERMEDIATE TERM BOND FUND KEY INFORMATION AND INVESTMENT DISCLOSURE STATEMENT

#### For the Month 29 November 2019

### **FUND FACTS**

TONDIAGIO			
Classification:	US Dollar Bond Fund	Net Asset Value per Unit (NAVPU):	USD 139.6022
Launch Date:	18 March 2005	Total Fund NAV:	USD 3.830 million
Minimum Initial Investment:	USD 2,000	Dealing Day:	Daily, up to 12 noon
Minimum Additional investment:	USD 200	Redemption Settlement:	3 banking days from date of redemption
Minimum Holding Period:	30 calendar days	Early Redemption Charge:	USD 10.00 or 0.25% of the amount withdrawn, whichever is higher
Applicable Tax:	15% Final Tax	Valuation:	Marked-to-Market

### FEES\*

Trustee Fee:	Custodianship Fee:	External Audit Fee:	Other Fees:
0.041645%	0.013497%	0.00000%	0.000423%
EastWest Bank – Trust Division	HSBC	SGV	

<sup>\*</sup>Ratio of expense to the quarter's average daily net asset value.

#### INVESTMENT OBJECTIVE AND STRATEGY

The Fund aims to achieve for its participants the potential to earn enhanced intermediate-term returns by investing in sovereign bonds issued by the Republic of the Philippines and other countries, corporate notes and bonds, term deposits and other tradable instruments. The Fund maintains a total portfolio duration of up to three years. The Fund's benchmark is the 25% Bloomberg USD Emerging Market Philippines Sovereign Bond Index + 75% Average Philippine US Dollar Savings Deposit Rate.

# **CLIENT SUITABILITY**

A client profiling process should be performed prior to participating in the Fund to guide the prospective investor if the Fund is suited to his/her investment objectives and risk tolerance. Clients are advised to read the Declaration of Trust/Plan Rules of the Fund, which may be obtained from the Trustee, before deciding to invest.

The Fund is suitable for investors who:

- Have a moderate risk appetite
- Are looking for capital growth over an investment time horizon of at least three years

# **KEY RISKS AND RISK MANAGEMENT**

# You should not invest in this Fund if you do not understand or are not comfortable with the accompanying risks.

- Investors may not get back the value of their original investment.
- The value of the Fund may rise or fall. You may lose some or all of your investment depending on the performance of the underlying securities. Factors that may affect the performance of these securities include, without limitation, market risks, fluctuations in interest rates, political instability, exchange controls, changes in taxation and foreign investment policies. Some of the key risks associated with the Fund are described below:
  - Market risk Potential or actual losses arising from adverse changes in market prices of securities.
  - Liquidity risk Potential or actual losses arising from the Fund's inability to convert its assets into cash immediately at minimal cost.
  - Credit risk Potential or actual losses arising from inability of borrower to pay principal and/or interest in a timely manner on loans, bonds and other debt securities.

These are the principal risk factors which may affect the performance of the Fund. If you would like more information before you invest, please consult the most recent Declaration of Trust (DOT). The rights and duties of the investor are in the DOT.

 The Fund employs a risk management policy based on duration. Duration measures the sensitivity of NAVPU to interest rate movements. As interest rates rise, bond prices fall. The higher the duration, the more the NAVPU will fluctuate in relation to changes in interest rates.

(Purely for reference purposes and is not a guarantee of future results)

NAVPU Graph



	Cumulative Return			Annualized Return	
	1Mo	YTD	3Yrs	5Yrs	
Fund	0.04%	4.52%	4.71%	2.07%	1.91%
Benchmark****	NA	NA	NA	NA	NA

NAVPU over the past 12 m	onths
Highest	139.7508
Lowest	133.3495
Key Statistics	
Weighted Ave. Duration	2.40
Volatility, Past 1 Year*	0.00118
Sharpe Ratio**	1.49
Information Ratio***	NA
Portfolio Composition (%)	
Government Securities	66.30
Cash	15.54
Corporate Bonds	18.16
Total	100.00
Top Five Holdings (%)	
ROP 24	28.55
PSALM 24	16.40
ROP 21	16.25
ROP 20	15.99
TD - Other Bank	12.85

NIAVALL over the pact 12 months

### OTHER DISCLOSURES

RELATED PARTY TRANSACTIONS. The Fund has deposits with EastWest Bank amounting to \$101.633 thousand. The investment outlets were approved by the Board of Directors. Moreover, all related party transactions are conducted on a best execution and arm's length basis.

OUTLOOK AND STRATEGY. Economic growth was revised to 2.1% from 1.9% due to higher second estimate for inventories. Growth outlook remains weak, while financial markets volatile, as the US and China work on a trade deal. Prices of Philippine sovereign bonds will continue to track US Treasuries. The Fund looks to invest in liquid securities and maintain portfolio duration within acceptable limits.

PROSPECTIVE INVESTMENTS. The Fund's prospective investments include securities issued by or guaranteed by the Philippine government, marketable fixed income securities issued or guaranteed by corporations and traded in an organized exchange, securities issued or guaranteed by any government of foreign country or any political subdivision of foreign country, securities issued or guaranteed by any supranational entity, loans traded in an organized exchange, savings and time deposits in any bank of financial institution, and other tradable investment outlets categories as the BSP may allow.

<sup>\*</sup>Volatility measures the degree to which the Fund fluctuates on a daily basis vis-à-vis its average return over a period of time.

<sup>\*\*</sup>Sharpe Ratio is used to characterize how well the return of a Fund compensates the investor for the level of risk taken. The higher the number, the better.

<sup>\*\*\*</sup>Information Ratio measures reward-to-risk efficiency of the portfolio relative to the benchmark. The higher the number, the higher the reward per unit of risk.

<sup>\*\*\*\*</sup>New benchmark for BSP approval



# EASTWEST PESO LONG TERM BOND FUND KEY INFORMATION AND INVESTMENT DISCLOSURE STATEMENT

#### For the Month 29 November 2019

#### **FUND FACTS**

Classification:	Peso Bond Fund	Net Asset Value per Unit (NAVPU):	P1,592.8708
Launch Date:	1 March 2007	Total Fund NAV:	P300.467 million
Min. Initial Investment:	P50,000	Dealing Day:	Daily, up to 12 noon
Min. Additional Investment:	P1,000	Redemption Settlement:	Next banking day from date of redemption
Min. Holding Period:	180 calendar days	Early Redemption Charge:	P500 or 0.25% of the amount withdrawn, whichever is higher.
Applicable Tax:	20% Final Tax	Valuation:	Marked-to-Market

# FEES\*

Trustee Fee:	Custodianship Fee:	External Audit Fee:	Other Fees:
0.083331%	0.009930%	0.00000%	0.000001%
EastWest Bank - Trust Division	HSBC	SGV	

<sup>\*</sup>Ratio of expense to the quarter's average daily net asset value.

# **INVESTMENT OBJECTIVE AND STRATEGY**

The Fund aims to provide for its participants the potential to earn higher long-term returns by investing in a diversified portfolio of deposits and tradable debt securities issued by Philippine corporations, government and its agencies. The Fund has an average total portfolio duration of more than five years. The Fund's benchmark is the Bloomberg Philippine Sovereign Bond Index AI.

### **CLIENT SUITABILITY**

A client profiling process should be performed prior to participating in the Fund to guide the prospective investor if the Fund is suited to his/her investment objectives and risk tolerance. Clients are advised to read the Declaration of Trust/Plan Rules of the Fund, which may be obtained from the Trustee, before deciding to invest.

The Fund is suitable for investors who:

- Have an aggressive risk appetite
- Are looking for long-term capital growth over an investment time horizon of at least five years

### **KEY RISKS AND RISK MANAGEMENT**

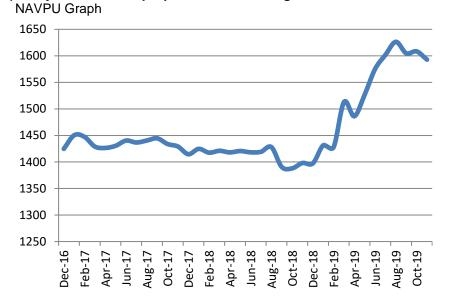
### You should not invest in this Fund if you do not understand or are not comfortable with the accompanying risks.

- Investors may not get back the value of their original investment upon redemption.
- The value of the Fund may rise or fall. You may lose some or all of your investment depending on the performance of the underlying securities. Factors that may affect the performance of these securities include, without limitation, market risks, fluctuations in interest rates, political instability, exchange controls, changes in taxation and foreign investment policies. Some of the key risks associated with the Fund are described below:
  - o Market risk Potential or actual losses arising from adverse changes in market prices of securities.
  - Liquidity risk Potential or actual losses arising from the Fund's inability to convert its assets into cash immediately at minimal cost.
  - Credit risk Potential or actual losses arising from inability of borrower to pay principal and/or interest in a timely manner on loans, bonds and other debt securities.

These are the principal risk factors which may affect the performance of the Fund. If you would like more information before you invest, please consult the most recent Declaration of Trust (DOT). The rights and duties of the investor are in the DOT.

• The Fund employs a risk management policy based on duration. Duration measures the sensitivity of NAVPU to interest rate movements. As interest rates rise, bond prices fall. The higher the duration, the more the NAVPU will fluctuate in relation to changes in interest rates.

# (Purely for reference purposes and is not a guarantee of future results)



Key Statistics	
Weighted Ave. Duration	7.50
Volatility, Past 1 Year*	0.003344
Sharpe Ratio**	1.91
Information Ratio***	NA
Portfolio Composition (%)	
Cash	14.58
Government Securities	85.09
Corporate Bonds	0.33
Total	100.00
Top Five Holdings (%)	
FXTN 20-23	46.48
FXTN 10-63	14.70
FXTN 7-61	12.43
FXTN 10-64	11.48
TD - Other Bank	10.17

NAVPU over the past 12 months

1,646.7054

1,396.8488

Highest

Lowest

Cumulative Return				Annualiz	ed Return
	1Mo	YTD	1Yr	3Yrs	5Yrs
Fund	-0.97%	13.99%	13.94%	3.86%	2.04%
Benchmark****	0.03%	NA	NA	NA	NA

<sup>\*</sup>Volatility measures the degree to which the Fund fluctuates on a daily basis vis-à-vis its average return over a period of time.

#### OTHER DISCLOSURES

RELATED PARTY TRANSACTIONS. The Fund has deposits with EastWest Bank amounting to P2.055 million. The investment outlets were approved by the Board of Directors. All related party transactions are conducted on a best execution and arm's length basis.

OUTLOOK AND STRATEGY. Philippine economy grew by 6.2% in the third quarter, largely due to accelerated public spending. The central bank announced that further policy adjustments this year are unlikely after maintaining policy rates during its November meeting. Monetary authorities are still expected to use accommodative tools as economic growth falls below the government's target. The Fund looks to invest in liquid fixed income securities and maintain portfolio duration within acceptable limits.

PROSPECTIVE INVESTMENTS. The Fund's prospective investments include securities issued by or guaranteed by the Philippine government, marketable fixed income securities issued or guaranteed by corporations and traded in an organized exchange, securities issued or guaranteed by any government of a foreign country or any political subdivision of a foreign country, securities issued or guaranteed by any supranational entity, loans traded in an organized exchanged, savings and time deposits in any bank or financial institution, and other tradable investment outlets categories as the BSP may allow.

<sup>\*\*</sup>Sharpe Ratio is used to characterize how well the return of a Fund compensates the investor for the level of risk taken. The higher the number, the better.

<sup>\*\*\*</sup>Information Ratio measures reward-to-risk efficiency of the portfolio relative to the benchmark. The higher the number, the higher the reward per unit of risk.

<sup>\*\*\*\*</sup>New benchmark approved October 31, 2019



# EASTWEST PHILEQUITY FEEDER FUND KEY INFORMATION AND INVESTMENT DISCLOSURE STATEMENT

#### For the Month 29 November 2019

#### **FUND FACTS**

Classification:	Equity Feeder Fund	Net Asset Value per Unit (NAVpU):	Php 1,020.8785
Launch Date:	October 29, 2014	Total Fund NAV:	Php 240.774 million
Min. Initial Investment:	Php10,000.00	Dealing Day:	Daily, up to 12 noon
Min. Additional Investment:	Php1,000.00	Redemption Settlement:	4 banking days from date of redemption
Min. Holding Period:	30 calendar days	Early Redemption Charge:	Php500 or 0.25% of the redemption amount, whichever is higher
Applicable Tax:	20% final tax on interest income from fixed income, money market investments	Valuation:	Marked-to-Market

#### FEES\*

Trustee Fee:	Custodianship Fee:	External Audit Fee:	Other Fees:
0.083329%	0.000000%	0.00000%	0.00000%
EastWest Bank - Trust Division		SGV	

<sup>\*</sup>Ratio of expense to the quarter's average daily net asset value.

# **INVESTMENT OBJECTIVE AND STRATEGY**

The Fund, operating as a feeder fund, intends to achieve for its participants long-term capital appreciation through investing primarily in a portfolio of listed Philippine equities. The Fund aims to match or exceed the return of the Philippine Stock Exchange Index (PSEi). Toward this end, the Fund shall invest all or substantially its assets in the Philequity Fund, Inc.

### **CLIENT SUITABILITY**

Client profiling process should be performed prior to participating in the Fund to guide the prospective investor if the Fund is suited to his/her investment objectives and risk tolerance. Clients are advised to read the Declaration of Trust/Plan Rules of the Fund, which may be obtained from the Trustee, before deciding to invest.

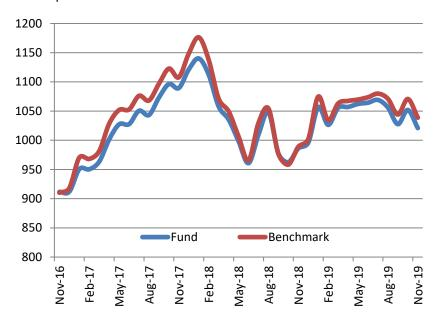
• The Fund is suitable for investors who: (a) have high risk appetite; and (b) are looking for capital growth over an investment time horizon of at least 5 years through a managed portfolio of equity securities.

# **KEY RISKS AND RISK MANAGEMENT**

# You should not invest in this Fund if you do not understand or are not comfortable with the accompanying risks.

- The target fund, Philequity Fund, employs a risk management policy based on appropriate diversification of investments intended to generate long term appreciation of the Fund.
- Investors may not get back the value of their original investment upon redemption.
- The value of the Fund may rise or fall. You may lose some or all of your investment depending on the performance of the underlying securities. Factors that may affect the performance of these securities include, without limitation, market risks, fluctuations in interest rates, political instability, exchange controls, changes in taxation and foreign investment policies. Some of the key risks associated with the Fund are described below:
  - Counterparty risk -- Potential or actual losses arising from risks particular to a feeder fund arrangement, as the fund is significantly dependent upon the target fund's communicated investment strategy including excessive concentration as well as timing of data transmittal.
  - Market risk Potential or actual losses arising from adverse changes in market prices of securities.
  - Liquidity Risk Potential or actual losses arising from the Fund's inability to convert its assets into cash immediately at minimal cost.
- These are the principal risk factors which may affect the performance of the Fund. If you would like more information before you invest, please consult the most recent Declaration of Trust (DOT). The rights and duties of the investor are in the DOT.

(Purely for reference purposes and is not a guarantee of future results) NAVPU Graph



Returns	1Mo	Cumulative 1Mo YTD 1Yr		
Fund	-2.95%	2.50%	3.52%	11.99%
Benchmark	-2.99%	3.66%	5.04%	14.12%

NAVPU over the past 12 months		
Highest	1,108.7640	
Lowest	983.9790	
Key Statistics		
Volatility, Past 1 Year*	0.008498	
Sharpe Ratio**	-0.11	
Information Ratio***	-0.65	
Portfolio Composition (%)		
PhilEquity Fund	99.68	
Cash	0.32	
PhilEquity Fund Top Ten Holdings (%)		
SM Investments Corp.	12.15	

Philequity Fund Top Ten Holdings (%	)
SM Investments Corp.	12.15
SM Prime Holdings, Inc.	9.46
Ayala Land, Inc.	8.98
BDO Unibank Inc	7.93
Ayala Corporation	5.90
Bank of the Philippine Islands	5.04
Metropolitan Bank & Trust Co.	4.33
J.G. Summit Holdings, Inc	4.18
Universal Robina Corporation	4.06
International Container	
Terminal Services, Inc.	3.27

<sup>\*</sup>Volatility measures the degree to which the Fund fluctuates on a daily basis vis-à-vis its average return over a period of time.

#### OTHER DISCLOSURES

RELATED PARTY TRANSACTIONS. The Fund's target fund (PhilEquity Fund, Inc.) has holdings of Filinvest Land Inc. shares of stocks. The Fund has deposits with EastWest Bank amounting to Php 753,774.00.

OUTLOOK AND STRATEGY As widely expected, the Federal Reserve reduced its interest rate target for the 3<sup>rd</sup> time this year. The current range is 1.50-1.75% and is described as being "appropriate" with the outlook of the Central Bank. White House Economic Adviser Larry Kudlow stated that the US and China are ironing out the final details for a trade deal and investors are awaiting developments on this front. On the local side, 3Q GDP surprised at 6.2% YoY rebounding from the weak GDP seen in 1H19. MSCI rebalancing led to an outflow of foreign funds as the last tranche of Chinese A-shares were added to the index. Expect the PSEi to rebound as earnings growth and attractive valuations will likely lead to a Philippine share recovery.

PROSPECTIVE INVESTMENT. The Fund's prospective investments, depending on availability and market development, may include but are not limited to, PhilEquity Fund, Time Deposits, Government Securities and tradable fixed income securities issued by local financial institutions or private corporations. Investment in the PhilEquity Fund may amount up to 100% of total assets but shall not fall below 90% of total assets of the Fund.

<sup>\*\*</sup>Sharpe Ratio is used to characterize how well the return of a Fund compensates the investor for the level of risk taken. The higher the number, the better.

<sup>\*\*\*</sup>Information Ratio measures reward-to-risk efficiency of the portfolio relative to the benchmark. The higher the number, the higher the reward per unit of risk.



# EASTWEST PSEI TRACKER FUND KEY INFORMATION AND INVESTMENT DISCLOSURE STATEMENT

#### For the Month 29 November 2019

#### **FUND FACTS**

Classification:	PSEi Tracker Fund	Net Asset Value per Unit (NAVpU):	Php110.0566
Launch Date:	December 1, 2015	Total Fund NAV:	Php 1,895.077 million
Min. Initial Investment:	Php10,000.00	Dealing Day:	Daily, up to 12 noon
Min. Additional Investment:	Php1,000.00	Redemption Settlement:	4 banking days from date of redemption
Min. Holding Period:	30 calendar days	Early Redemption Charge:	Php500 or 0.25% of the redemption amount, whichever is higher
Applicable Tax:	20% final tax on interest income from fixed income, money market investments	Valuation:	Marked-to-Market

#### FEES\*

Trustee Fee:	Custodianship Fee:	External Audit Fee:	Other Fees:
0.062426%	0.031042%	0.00000%	0.000012%
EastWest Bank - Trust Division	HSBC	SGV	

<sup>\*</sup>Ratio of expense to the quarter's average daily net asset value.

# INVESTMENT OBJECTIVE AND STRATEGY

The Fund seeks to achieve investment returns that track the performance of the Philippine Stock Exchange Index (PSEi) by investing in a diversified portfolio of stocks comprising the PSEi in the same weights as the index. The Fund will be passively managed by EW Trust Division.

# **CLIENT SUITABILITY**

Client profiling process should be performed prior to participating in the Fund to guide the prospective investor if the Fund is suited to his/her investment objectives and risk tolerance. Clients are advised to read the Declaration of Trust/Plan Rules of the Fund, which may be obtained from the Trustee, before deciding to invest.

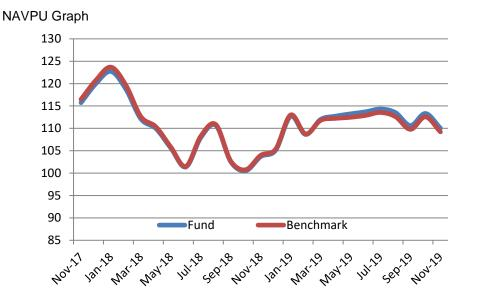
• The Fund is ideal for investors who: (a) have high risk appetite; and (b) are looking for capital growth with a long-term investment horizon of at least ten (10) years.

#### **KEY RISKS AND RISK MANAGEMENT**

# You should not invest in this Fund if you do not understand or are not comfortable with the accompanying risks.

- Investors may not get back the value of their original investment upon redemption.
- The value of the Fund may rise or fall. You may lose some or all of your investment depending on the performance of the underlying securities. Factors that may affect the performance of these securities include, without limitation, market risks, fluctuations in interest rates, political instability, exchange controls, changes in taxation and foreign investment policies. Some of the key risks associated with the Fund are described below:
  - Market risk Potential or actual losses arising from adverse changes in market prices of securities.
  - Liquidity risk Potential or actual losses arising from the Fund's inability to convert its assets into cash immediately at minimal cost.
  - Index Tracking risk Potential or actual losses arising from not being able to achieve a level of return that matches the index being tracked by the fund.
- These are the principal risk factors which may affect the performance of the Fund. If you would like more information before you invest, please consult the most recent Declaration of Trust (DOT). The rights and duties of the investor are in the DOT.

(Purely for reference purposes and is not a guarantee of future results)



Returns		Cumulative		Annualized	
	1Mo	YTD	1Yr	3Yr	
Fund	-2.89%	4.70%	6.14%	15.94%	
Benchmark	-2 99%	3 66%	5 04%	14 12%	

NAVPU over the past 12 months		
Highest	118.8691	
Lowest	103.4358	
Key Statistics		
Volatility, Past 1 Year*	0.009410	
Sharpe Ratio**	0.07	
Tracking Error***	0.0007	
Top Ten Holdings (%)		
SM Investments Corporation	15.79	
Ayala Land, Inc.	9.49	
SM Prime Holdings, Inc.	9.28	
BDO Unibank, Inc.	7.71	
Ayala Corporation	5.99	
J.G Summit Holdings	5.82	
Bank of the Philippine Islands	4.79	
Metropolitan Bank & Trust		
Co	3.76	
Universal Robina Corporation	3.75	
Aboitiz Equity Ventures, Inc.	3.34	

# **OTHER DISCLOSURES**

RELATED PARTY TRANSACTIONS. The Fund has deposits with EastWest Bank amounting to P38.32 million. These investment outlets were approved by the Board of Directors. Likewise, all related party transactions are conducted on best execution and arm's length basis.

OUTLOOK AND STRATEGY. OUTLOOK AND STRATEGY As widely expected, the Federal Reserve reduced its interest rate target for the 3<sup>rd</sup> time this year. The current range is 1.50-1.75% and is described as being "appropriate" with the outlook of the Central Bank. White House Economic Adviser Larry Kudlow stated that the US and China are ironing out the final details for a trade deal and investors are awaiting developments on this front. On the local side, 3Q GDP surprised at 6.2% YoY rebounding from the weak GDP seen in 1H19. MSCI rebalancing led to an outflow of foreign funds as the last tranche of Chinese A-shares were added to the index. Expect the PSEi to rebound as earnings growth and attractive valuations will likely lead to a Philippine share recovery.

PROSPECTIVE INVESTMENT. The Fund's prospective investments, depending on availability and market development, may include but are not limited to, stocks in the Philippine Stock Exchange Index, Time Deposits, Government Securities and tradable fixed income securities issued by local financial institutions or private corporations.

<sup>\*</sup>Volatility measures the degree to which the Fund fluctuates on a daily basis vis-à-vis its average return over a period of time.

<sup>\*\*</sup>Sharpe Ratio is used to characterize how well the return of a Fund compensates the investor for the level of risk taken. The higher the number, the better.

<sup>\*\*\*</sup>Tracking error is a measure of the deviation of the Fund's returns from the benchmark. The lower the number, the better.