

# **EAST WEST BANKING CORPORATION**

# EASTWEST PESO MONEY MARKET FUND KEY INFORMATION AND INVESTMENT DISCLOSURE STATEMENT

# For the Month 31 August 2022

### **FUND FACTS**

Classification:	Peso Money	Net Asset Value per Unit	P114.2334
	Market	(NAVPU):	
Launch Date:	1 June 2016	Total Fund NAV:	P887.897 million
Min. Initial Investment:	P10,000	Dealing Day:	Daily, up to 12 noon
Min. Additional	P1,000	Redemption Settlement:	Next banking day from date of
Investment:			redemption
Min. Holding Period:	None	Early Redemption Charge:	Not Applicable
Applicable Tax:	20% Final Tax	Valuation:	Marked-to-Market

# FEES\*

Trustee Fee:	Custodianship Fee:	External Audit Fee:	Other Fees:
0.021623%	0.016791%	0.003314%	0.000064%
EastWest Bank – TAMG	LAND BANK	SGV	

<sup>\*</sup>Ratio of expense to the quarter's average daily net asset value.

# INVESTMENT OBJECTIVE AND STRATEGY

The Fund aims to provide its participants liquidity and stable income derived from diversified portfolio of fixed income instruments. The Fund's benchmark is the Bloomberg Philippine Sovereign Bond Index Money Market.

# **CLIENT SUITABILITY**

A client profiling process should be performed prior to participating in the Fund to guide the prospective investor if the Fund is suited to his/her investment objectives and risk tolerance. Clients are advised to read the Declaration of Trust/Plan Rules of the Fund, which may be obtained from the Trustee, before deciding to invest.

The Fund is suitable for investors who:

- Have a moderate risk appetite
- Are looking for stable income over an investment time horizon of at least thirty days

# **KEY RISKS AND RISK MANAGEMENT**

# You should not invest in this Fund if you do not understand or are not comfortable with the accompanying risks.

- Investors may not get back the value of their original investment upon redemption.
- The value of the Fund may rise or fall. You may lose some or all your investment depending on the performance of the underlying securities. Factors that may affect the performance of these securities include, without limitation, market risks, fluctuations in interest rates, political instability, exchange controls, changes in taxation and foreign investment policies. Some of the key risks associated with the Fund are described below:
  - Market risk Potential or actual losses arising from adverse changes in market prices of securities.
  - Inflation risk Potential or actual loss of purchasing power arising from the inability of the Fund's return to keep in pace with the rate of increase of the prices of goods and services.
  - Credit risk Potential or actual losses arising from inability of borrower to pay principal and/or interest on deposits in a timely manner.
  - Reinvestment risk Potential or actual losses from reinvesting interest earnings at a rate lower than the original investment.

These are the principal risk factors which may affect the performance of the Fund. If you would like more information before you invest, please consult the most recent Declaration of Trust (DOT). The rights and duties of the investor are in the DOT.

• The Fund employs a risk management policy based on duration. Duration measures the sensitivity of NAVpU to interest rate movements. As interest rates rise, bond prices fall. The higher the duration, the more the NAVpU will fluctuate in relation to changes in interest rates.

# **FUND PERFORMANCE AND STATISTICS AS OF 31 August 2022**

# (Purely for reference purposes and is not a guarantee of future results)

NAVPU Graph NAVPU over the past 12 months 114.3934 Highest 116.00 114.00 Lowest 113.5359 112.00 **Key Statistics** 110.00 Weighted Ave. Duration 0.71 108.00 106.00 Volatility, Past 1 Year\* 0.0002064 104.00 Sharpe Ratio\*\* -1.44 102.00 Information Ratio\*\*\* -1.74 100.00 Apr-20 Jul-20 Oct-20 Oct-19 Jan-20 Jan-21 Top Five Holdings (%) RTB 5-11 39.27% Annualized RTB 3-10 12.07% Cumulative Return Return 1Yr 3Yrs 1Mo YTD 5Yrs **FXTN 7-58** 8.56% 0.37% 0.62% 1.77% Fund 0.11% NA 5.48% TD - Other Bank Benchmark\*\*\*\* 0.19% 0.60% 1.18% NA NA RTB 3-11 5.42%

<sup>\*</sup>Volatility measures the degree to which the Fund fluctuates on a daily basis vis-à-vis its average return over a period of time.

<sup>\*\*</sup>Sharpe Ratio is used to characterize how well the return of a Fund compensates the investor for the level of risk taken. The higher the number, the better.

<sup>\*\*\*</sup>Information Ratio measures reward-to-risk efficiency of the portfolio relative to the benchmark. The higher the number, the higher the reward per unit of risk.

<sup>\*\*\*\*</sup>New benchmark approved in October 31, 2019

RELATED PARTY TRANSACTIONS. The Fund has deposit placements with EastWest bank amounting to P32.54 million and a bond investment in Filinvest Land Corp amounting to P13.78 million. The investment outlets were approved by the Board of Directors. All related party transactions are conducted on a best execution and arm's length basis.

OUTLOOK AND STRATEGY. Local yields closed lower as demand surged in the long-end part of the curve as market players repositioned amid global growth fears. US GDP clocked in at -0.9%, contracting for the second straight quarter, pushing fears for recession. Local GDP clocked in at 7.4%, slightly lower than 7.5% market forecast. Meanwhile, local July inflation printed at 6.4%, higher than the 6.1% June inflation. As inflation is still elevated globally, central banks are still in a monetary tightening stance. Pressure in shorter dated bonds may still be seen amid central bank rate hikes, but demand in the long-end is supported as investors price in global growth slowdown. The Fund looks to invest in liquid fixed income securities and maintain portfolio duration within acceptable levels.

PROSPECTIVE INVESTMENTS. The Fund's prospective investments may include securities issued or guaranteed by the Philippine government, tradable securities issued by financial institutions or private corporations, marketable instruments and loans that are traded in an organized exchange, bank deposits, similar collective investment vehicles subject to existing BSP regulations, and such other investment outlets/categories the BSP allow.



### EAST WEST BANKING CORPORATION

# EASTWEST PESO INTERMEDIATE TERM BOND FUND KEY INFORMATION AND INVESTMENT DISCLOSURE STATEMENT

# For the Month 31 August 2022

# **FUND FACTS**

Classification:	Peso Bond Fund	Net Asset Value per Unit (NAVPU):	P2,100.9566
Launch Date:	18 February 2005	Total Fund NAV:	P137.785 million
Min. Initial Investment	P10,000	Dealing Day:	Daily, up to 12 noon
Min. Additional Investment:	P1,000	Redemption Settlement:	Next banking day from date of redemption
Min. Holding Period:	30 calendar days	Early Redemption Charge:	P500 or 0.25% of the amount withdrawn, whichever is higher
Applicable Tax:	20% Final Tax	Valuation:	Marked-to-Market

# FEES\*

Trustee Fee:	Custodianship Fee:	External Audit Fee:	Other Fees:
0.086152%	0.012554%	0.023970%	0.001512
EastWest Bank - TAMG	LAND BANK	SGV	

<sup>\*</sup>Ratio of expense to the quarter's average daily net asset value.

### INVESTMENT OBJECTIVE AND STRATEGY

The Fund aims to provide for its participants the potential to earn intermediate term returns higher than traditional bank deposits. The Fund maintains a total portfolio duration of more than one year to less than three years. The Fund's benchmark is the Bloomberg Philippine Sovereign Bond Index 1-3 Year.

# **CLIENT SUITABILITY**

A client profiling process should be performed prior to participating in the Fund to guide the prospective investor if the Fund is suited to his/her investment objectives and risk tolerance. Clients are advised to read the Declaration of Trust/Plan Rules of the Fund, which may be obtained from the Trustee, before deciding to invest.

The Fund is suitable for investors who:

- Have a moderate risk appetite
- Are looking for capital growth over an investment time horizon of at least three years

# **KEY RISKS AND RISK MANAGEMENT**

# You should not invest in this Fund if you do not understand or are not comfortable with the accompanying risks.

- Investors may not get back the value of their original investment.
- The value of the Fund may rise or fall. You may lose some or all of your investment depending on the performance of
  the underlying securities. Factors that may affect the performance of these securities include, without limitation, market
  risks, fluctuations in interest rates, political instability, exchange controls, changes in taxation and foreign investment
  policies. Some of the key risks associated with the Fund are described below:
  - o Market risk Potential or actual losses arising from adverse changes in market prices of securities.
  - Liquidity risk Potential or actual losses arising from the Fund's inability to convert its assets into cash immediately at minimal cost.
- ❖ THE UIT FUND IS NOT A DEPOSIT AND IS NOT INSURED BY THE PHILIPPINE DEPOSIT INSURANCE CORPORATION (PDIC)
- ❖ THE RETURNS CANNOT BE GUARANTEED AND HISTORICAL NAVPU IS FOR ILLUSTRATION OF NAVPU MOVEMENTS / FLUCTUATIONS ONLY
- ❖ WHEN REDEEMING, THE PROCEEDS MAY BE WORTH LESS THAN THE ORIGINAL INVESTMENT AND ANY LOSSES WILL BE SOLELY FOR THE ACCOUNT OF THE CLIENT
- ❖ THE TRUSTEE IS NOT LIABLE FOR ANY LOSS UNLESS UPON WILLFUL DEFAULT, BAD FAITH OR GROSS NEGLIGENCE

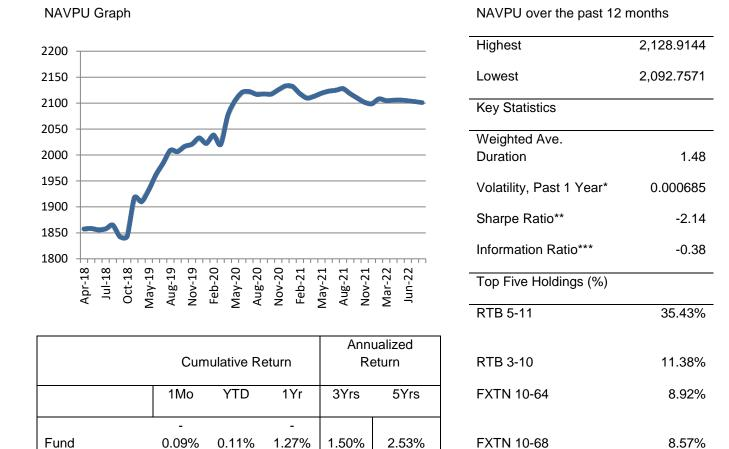
 Credit risk – Potential or actual losses arising from inability of borrower to pay principal and/or interest in a timely manner on loans, bonds and other debt securities.

These are the principal risk factors which may affect the performance of the Fund. If you would like more information before you invest, please consult the most recent Declaration of Trust (DOT). The rights and duties of the investor are in the DOT.

The Fund employs a risk management policy based on duration. Duration measures the sensitivity of NAVPU to interest
rate movements. As interest rates rise, bond prices fall. The higher the duration, the more the NAVPU will fluctuate in
relation to changes in interest rates.

# **FUND PERFORMANCE AND STATISTICS AS OF 31 August 2022**

(Purely for reference purposes and is not a guarantee of future results)



NA

0.64%

NA

FDC 24

6.66%

0.73%

0.38%

Benchmark\*\*\*\*

<sup>\*</sup>Volatility measures the degree to which the Fund fluctuates on a daily basis vis-à-vis its average return over a period of time.

<sup>\*\*</sup>Sharpe Ratio is used to characterize how well the return of a Fund compensates the investor for the level of risk taken. The higher the number, the better.

<sup>\*\*\*</sup>Information Ratio measures reward-to-risk efficiency of the portfolio relative to the benchmark. The higher the number, the higher the reward per unit of risk.

<sup>\*\*\*\*</sup>New benchmark approved October 31, 2019

RELATED PARTY TRANSACTIONS. The Fund has deposit placements with EastWest bank amounting to P880 thousand and a bond investment in Filinvest Development Corp amounting to P9 million. The investment outlets were approved by the Board of Directors. All related party transactions are conducted on a best execution and arm's length basis.

OUTLOOK AND STRATEGY. Local yields closed lower as demand surged in the long-end part of the curve as market players repositioned amid global growth fears. US GDP clocked in at -0.9%, contracting for the second straight quarter, pushing fears for recession. Local GDP clocked in at 7.4%, slightly lower than 7.5% market forecast. Meanwhile, local July inflation printed at 6.4%, higher than the 6.1% June inflation. As inflation is still elevated globally, central banks are still in a monetary tightening stance. Pressure in shorter dated bonds may still be seen amid central bank rate hikes, but demand in the long-end is supported as investors price in global growth slowdown. The Fund looks to invest in liquid fixed income securities and maintain portfolio duration within acceptable levels.

PROSPECTIVE INVESTMENTS. The Fund's prospective investments include securities issued by or guaranteed by the Philippine government, marketable fixed income securities issued by corporations and traded in an organized exchange, securities issued by or guaranteed by any government of a foreign country or any political subdivision of a foreign country, securities issued by any supranational entity, loans traded in an organized exchange, savings and time deposits in any bank or financial institution, and other tradable investment outlets categories as the BSP may allow.



# **EAST WEST BANKING CORPORATION**

# EASTWEST DOLLAR INTERMEDIATE TERM BOND FUND KEY INFORMATION AND INVESTMENT DISCLOSURE STATEMENT

# For the Month 31 August 2022

# **FUND FACTS**

Classification:	US Dollar Bond Fund	•	USD 139.4497
		(NAVPU):	
Launch Date:	18 March 2005	Total Fund NAV:	USD 2.047 million
Minimum Initial	USD 2,000	Dealing Day:	Daily, up to 12 noon
Investment:			
Minimum Additional	USD 200	Redemption Settlement:	3 banking days from date of redemption
investment:			
Minimum Holding	30 calendar days	Early Redemption	USD 10.00 or 0.25% of the amount
Period:		Charge:	withdrawn, whichever is higher
Applicable Tax:	15% Final Tax	Valuation:	Marked-to-Market

# FEES\*

Trustee Fee:	Custodianship Fee:	External Audit Fee:	Other Fees:
0.043074%	0.007554%	0.031927%	0.0000%
EastWest Bank - TAMG	LAND BANK	SGV	

<sup>\*</sup>Ratio of expense to the quarter's average daily net asset value.

# **INVESTMENT OBJECTIVE AND STRATEGY**

The Fund aims to achieve for its participants the potential to earn enhanced intermediate-term returns by investing in sovereign bonds issued by the Republic of the Philippines and other countries, corporate notes and bonds, term deposits and other tradable instruments. The Fund maintains a total portfolio duration of up to three years. The Fund's benchmark is the 25% Bloomberg EM USD Sovereign: Philippines Total Return Index + 75% Average Philippine US Dollar Savings Deposit Rate.

# **CLIENT SUITABILITY**

A client profiling process should be performed prior to participating in the Fund to guide the prospective investor if the Fund is suited to his/her investment objectives and risk tolerance. Clients are advised to read the Declaration of Trust/Plan Rules of the Fund, which may be obtained from the Trustee, before deciding to invest.

The Fund is suitable for investors who:

- Have a moderate risk appetite
- Are looking for capital growth over an investment time horizon of at least three years

# **KEY RISKS AND RISK MANAGEMENT**

# You should not invest in this Fund if you do not understand or are not comfortable with the accompanying risks.

- Investors may not get back the value of their original investment.
- The value of the Fund may rise or fall. You may lose some or all of your investment depending on the performance of the underlying securities. Factors that may affect the performance of these securities include, without limitation, market risks, fluctuations in interest rates, political instability, exchange controls, changes in taxation and foreign investment policies. Some of the key risks associated with the Fund are described below:
  - Market risk Potential or actual losses arising from adverse changes in market prices of securities.
  - Liquidity risk Potential or actual losses arising from the Fund's inability to convert its assets into cash immediately at minimal cost.
  - Credit risk Potential or actual losses arising from inability of borrower to pay principal and/or interest in a timely manner on loans, bonds and other debt securities.
- ❖ THE UIT FUND IS NOT A DEPOSIT AND IS NOT INSURED BY THE PHILIPPINE DEPOSIT INSURANCE CORPORATION (PDIC)
- ❖ THE RETURNS CANNOT BE GUARANTEED AND HISTORICAL NAVPU IS FOR ILLUSTRATION OF NAVPU MOVEMENTS / FLUCTUATIONS ONLY
- ❖ WHEN REDEEMING, THE PROCEEDS MAY BE WORTH LESS THAN THE ORIGINAL INVESTMENT AND ANY LOSSES WILL BE SOLELY FOR THE ACCOUNT OF THE CLIENT
- ❖ THE TRUSTEE IS NOT LIABLE FOR ANY LOSS UNLESS UPON WILLFUL DEFAULT, BAD FAITH OR GROSS NEGLIGENCE

These are the principal risk factors which may affect the performance of the Fund. If you would like more information before you invest, please consult the most recent Declaration of Trust (DOT). The rights and duties of the investor are in the DOT.

• The Fund employs a risk management policy based on duration. Duration measures the sensitivity of NAVPU to interest rate movements. As interest rates rise, bond prices fall. The higher the duration, the more the NAVPU will fluctuate in relation to changes in interest rates.

# FUND PERFORMANCE AND STATISTICS AS OF 31 August 2022 (Purely for reference purposes and is not a guarantee of future results)

### **NAVPU Graph** NAVPU over the past 12 months Highest 144.9319 148 146 Lowest 139.4497 144 **Key Statistics** 142 140 Weighted Ave. Duration 1.79 138 Volatility, Past 1 Year\* 0.00080 136 Sharpe Ratio\*\* -3.28134 132 Information Ratio\*\*\* -0.41 130 Dec-19 Mar-20 Jun-20 Sep-20 Dec-20 Mar-21 Top Five Holdings (%) ROP 29 31.40% Annualized **Cumulative Return** Return TD - Other Bank 14.67% 1Mo YTD 1Yr 3Yrs 5Yrs TD - Other Bank 12.21% TD - Other Bank Fund -0.79% 3.27% -3.81% 0.00% 1.02% 9.77% **UBP 22** Benchmark\*\*\*\* -0.41% 3.40% -3.47% NA NA 9.71%

<sup>\*</sup>Volatility measures the degree to which the Fund fluctuates on a daily basis vis-à-vis its average return over a period of time.

<sup>\*\*</sup>Sharpe Ratio is used to characterize how well the return of a Fund compensates the investor for the level of risk taken. The higher the number, the better.

<sup>\*\*\*</sup>Information Ratio measures reward-to-risk efficiency of the portfolio relative to the benchmark. The higher the number, the higher the reward per unit of risk.

<sup>\*\*\*\*</sup>Benchmark under review

RELATED PARTY TRANSACTIONS. The Fund has deposits with EastWest Bank amounting to \$90,365. The investment outlets were approved by the Board of Directors. Moreover, all related party transactions are conducted on a best execution and arm's length basis.

OUTLOOK AND STRATEGY. US GDP clocked in at -0.9%, contracting for the second straight quarter, pushing fears for recession. As inflation is still elevated, the US Fed is seen to maintain its aggressive monetary policy stance. Pressure in shorter dated bonds may still be seen amid central bank rate hikes, but demand in the long-end is supported as investors price in global growth slowdown. The Fund looks to invest in liquid fixed income securities and maintain portfolio duration within acceptable levels.

PROSPECTIVE INVESTMENTS. The Fund's prospective investments include securities issued by or guaranteed by the Philippine government, marketable fixed income securities issued or guaranteed by corporations and traded in an organized exchange, securities issued or guaranteed by any government of foreign country or any political subdivision of foreign country, securities issued or guaranteed by any supranational entity, loans traded in an organized exchange, savings and time deposits in any bank of financial institution, and other tradable investment outlets categories as the BSP may allow.



# **EAST WEST BANKING CORPORATION**

# EASTWEST PESO LONG TERM BOND FUND KEY INFORMATION AND INVESTMENT DISCLOSURE STATEMENT

# For the Month 31 August 2022

### **FUND FACTS**

Classification:	Peso Bond Fund	Net Asset Value per Unit (NAVPU):	P1,618.4283
Launch Date:	1 March 2007	Total Fund NAV:	P139.075 million
Min. Initial Investment:	P50,000	Dealing Day:	Daily, up to 12 noon
Min. Additional Investment:	P1,000	Redemption Settlement:	Next banking day from date of redemption
Min. Holding Period:	180 calendar days	Early Redemption Charge:	P500 or 0.25% of the amount withdrawn, whichever is higher.
Applicable Tax:	20% Final Tax	Valuation:	Marked-to-Market

# FEES\*

Trustee Fee:	Custodianship Fee:	External Audit Fee:	Other Fees:
0.085912%	0.022990%	0.023391%	0.000071%
EastWest Bank - TAMG	LAND BANK	SGV	

<sup>\*</sup>Ratio of expense to the quarter's average daily net asset value.

# **INVESTMENT OBJECTIVE AND STRATEGY**

The Fund aims to provide for its participants the potential to earn higher long-term returns by investing in a diversified portfolio of deposits and tradable debt securities issued by Philippine corporations, government, and its agencies. The Fund has an average total portfolio duration of more than five years. The Fund's benchmark is the Bloomberg Philippine Sovereign Bond Index AI.

# **CLIENT SUITABILITY**

A client profiling process should be performed prior to participating in the Fund to guide the prospective investor if the Fund is suited to his/her investment objectives and risk tolerance. Clients are advised to read the Declaration of Trust/Plan Rules of the Fund, which may be obtained from the Trustee, before deciding to invest.

The Fund is suitable for investors who:

- Have an aggressive risk appetite
- Are looking for long-term capital growth over an investment time horizon of at least five years

# **KEY RISKS AND RISK MANAGEMENT**

# You should not invest in this Fund if you do not understand or are not comfortable with the accompanying risks.

- Investors may not get back the value of their original investment upon redemption.
- The value of the Fund may rise or fall. You may lose some or all your investment depending on the performance of the underlying securities. Factors that may affect the performance of these securities include, without limitation, market risks, fluctuations in interest rates, political instability, exchange controls, changes in taxation and foreign investment policies. Some of the key risks associated with the Fund are described below:
  - Market risk Potential or actual losses arising from adverse changes in market prices of securities.
  - Liquidity risk Potential or actual losses arising from the Fund's inability to convert its assets into cash immediately at minimal cost.
- ❖ THE UIT FUND IS NOT A DEPOSIT AND IS NOT INSURED BY THE PHILIPPINE DEPOSIT INSURANCE CORPORATION (PDIC)
- ❖ THE RETURNS CANNOT BE GUARANTEED AND HISTORICAL NAVPU IS FOR ILLUSTRATION OF NAVPU MOVEMENTS / FLUCTUATIONS ONLY
- ❖ WHEN REDEEMING, THE PROCEEDS MAY BE WORTH LESS THAN THE ORIGINAL INVESTMENT AND ANY LOSSES WILL BE SOLELY FOR THE ACCOUNT OF THE CLIENT
- ❖ THE TRUSTEE IS NOT LIABLE FOR ANY LOSS UNLESS UPON WILLFUL DEFAULT, BAD FAITH OR GROSS NEGLIGENCE

 Credit risk – Potential or actual losses arising from inability of borrower to pay principal and/or interest in a timely manner on loans, bonds and other debt securities.

These are the principal risk factors which may affect the performance of the Fund. If you would like more information before you invest, please consult the most recent Declaration of Trust (DOT). The rights and duties of the investor are in the DOT.

 The Fund employs a risk management policy based on duration. Duration measures the sensitivity of NAVPU to interest rate movements. As interest rates rise, bond prices fall. The higher the duration, the more the NAVPU will fluctuate in relation to changes in interest rates.

# FUND PERFORMANCE AND STATISTICS AS OF 31 August 2022 (Purely for reference purposes and is not a guarantee of future results)

# NAVPU Graph 1900 1800 1700 1600 1500 1400 1400 1400 1400 1400 1500 1400 1500 1400 1500 1400 1500 1400 1500 1500 1500 1600 1700 1800

Cumulative Return

YTD

-2.88%

-3.07%

1Yr

-5.47%

-5.01%

NAVPU	over	the	past	12	months
-------	------	-----	------	----	--------

Highest	1,712.0046
Lowest	1,579.6465
Key Statistics	
Weighted Ave. Duration	5.17
Volatility, Past 1 Year*	0.001742
Sharpe Ratio**	-2.34
Information Ratio***	-0.25
Top Five Holdings (%)	
FXTN 10-68	37.54%
FXTN 25-8	11.32%
FXTN 10-64	10.79%
FXTN 7-67	8.92%
TD - Other Bank	6.51%

<sup>\*</sup>Volatility measures the degree to which the Fund fluctuates on a daily basis vis-à-vis its average return over a period of time.

Annualized

Return

5Yrs

2.50%

NA

3Yrs

-0.16%

NA

1Mo

0.09%

1.28%

Fund

Benchmark\*\*\*\*

<sup>\*\*</sup>Sharpe Ratio is used to characterize how well the return of a Fund compensates the investor for the level of risk taken. The higher the number, the better.

<sup>\*\*\*</sup>Information Ratio measures reward-to-risk efficiency of the portfolio relative to the benchmark. The higher the number, the higher the reward per unit of risk.

<sup>\*\*\*\*</sup>New benchmark approved October 31, 2019

RELATED PARTY TRANSACTIONS. The Fund has deposits with EastWest Bank amounting to P8.24 million, and bond investments in Filinvest Development Corp and Filinvest Land amounting to P3.04 million and P1.17 Million, respectively. The investment outlets were approved by the Board of Directors. All related party transactions are conducted on a best execution and arm's length basis.

OUTLOOK AND STRATEGY. Local yields closed lower as demand surged in the long-end part of the curve as market players repositioned amid global growth fears. US GDP clocked in at -0.9%, contracting for the second straight quarter, pushing fears for recession. Local GDP clocked in at 7.4%, slightly lower than 7.5% market forecast. Meanwhile, local July inflation printed at 6.4%, higher than the 6.1% June inflation. As inflation is still elevated globally, central banks are still in a monetary tightening stance. Pressure in shorter dated bonds may still be seen amid central bank rate hikes, but demand in the long-end is supported as investors price in global growth slowdown. The Fund looks to invest in liquid fixed income securities and maintain portfolio duration within acceptable levels.

PROSPECTIVE INVESTMENTS. The Fund's prospective investments include securities issued by or guaranteed by the Philippine government, marketable fixed income securities issued or guaranteed by corporations and traded in an organized exchange, securities issued or guaranteed by any government of a foreign country or any political subdivision of a foreign country, securities issued or guaranteed by any supranational entity, loans traded in an organized exchanged, savings and time deposits in any bank or financial institution, and other tradable investment outlets categories as the BSP may allow.



# **EASTWEST BANKING CORPORATION**

# EASTWEST PSEI TRACKER FUND KEY INFORMATION AND INVESTMENT DISCLOSURE STATEMENT

# For the Month 31 August 2022

### **FUND FACTS**

Classification:	PSEi Tracker Fund	Net Asset Value per Unit (NAVpU):	Php 95.6721
Launch Date:	December 1, 2015	Total Fund NAV:	Php 6,511.060 million
Min. Initial Investment:	Php10,000.00	Dealing Day:	Daily, up to 12 noon
Min. Additional Investment:	Php1,000.00	Redemption Settlement:	4 banking days from date of redemption
Min. Holding Period:	30 calendar days	Early Redemption Charge:	Php500 or 0.25% of the redemption amount, whichever is higher
Applicable Tax:	20% final tax on interest income from fixed income, money market investments	Valuation:	Marked-to-Market

### FEES\*

Trustee Fee:	Custodianship Fee:	External Audit Fee:	Other Fees:
0.064567%	0.029719%	0.000509%	0.000204%
EastWest Bank - Trust & Asset	HSBC	SGV	
Management Group			

<sup>\*</sup>Ratio of expense to the quarter's average daily net asset value.

# **INVESTMENT OBJECTIVE AND STRATEGY**

The Fund seeks to achieve investment returns that track the performance of the Philippine Stock Exchange Index (PSEi) by investing in a diversified portfolio of stocks comprising the PSEi in the same weights as the index. The Fund will be passively managed by EW Trust & Asset Management Group.

# **CLIENT SUITABILITY**

Client profiling process should be performed prior to participating in the Fund to guide the prospective investor if the Fund is suited to his/her investment objectives and risk tolerance. Clients are advised to read the Declaration of Trust/Plan Rules of the Fund, which may be obtained from the Trustee, before deciding to invest.

• The Fund is ideal for investors who: (a) have high risk appetite; and (b) are looking for capital growth with a long-term investment horizon of at least ten (10) years.

# **KEY RISKS AND RISK MANAGEMENT**

You should not invest in this Fund if you do not understand or are not comfortable with the accompanying risks.

- Investors may not get back the value of their original investment upon redemption.
- The value of the Fund may rise or fall. You may lose some or all of your investment depending on the performance of the underlying securities. Factors that may affect the performance of these securities include, without limitation,
- \* THE UIT FUND IS NOT A DEPOSIT AND IS NOT INSURED BY THE PHILIPPINE DEPOSIT INSURANCE CORPORATION (PDIC).
- THE RETURNS CANNOT BE GUARANTEED AND HISTORICAL NAVPU IS FOR ILLUSTRATION OF NAVPU MOVEMENTS / FLUCTUATIONS ONLY.
- ❖ WHEN REDEEMING, THE PROCEEDS MAY BE WORTH LESS THAN THE ORIGINAL INVESTMENT AND ANY LOSSES WILL BE SOLELY FOR THE ACCOUNT OF THE CLIENT.
- ❖ THE TRUSTEE IS NOT LIABLE FOR ANY LOSS UNLESS UPON WILLFUL DEFAULT, BAD FAITH OR GROSS NEGLIGENCE.

EastWest Bank – Trust & Asset Management Group, 3F EastWest Corporate Center, 5<sup>th</sup> Ave. cor. 23<sup>rd</sup> St., Bonifacio Global City Taguig. Telephone Numbers: (02) 8575-3888 local 3020/3037 Website: <a href="www.eastwestbanker.com">www.eastwestbanker.com</a>. For inquiries or complaints, you may contact EastWest Bank through our 24/7 Customer Service Hotline 8888-1700.

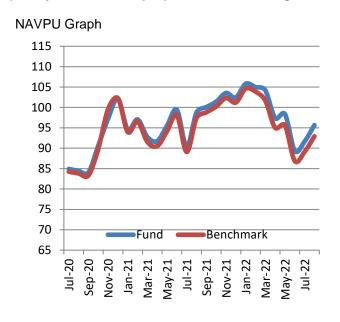
market risks, fluctuations in interest rates, political instability, exchange controls, changes in taxation and foreign investment policies. Some of the key risks associated with the Fund are described below:

- Market risk Potential or actual losses arising from adverse changes in market prices of securities.
- Liquidity risk Potential or actual losses arising from the Fund's inability to convert its assets into cash immediately at minimal cost.
- Index Tracking risk Potential or actual losses arising from not being able to achieve a level of return that matches the index being tracked by the fund.
- These are the principal risk factors which may affect the performance of the Fund. If you would like more information before you invest, please consult the most recent Declaration of Trust (DOT). The rights and duties of the investor are in the DOT.

Highest

# **FUND PERFORMANCE AND STATISTICS AS OF 31 August 2022**

(Purely for reference purposes and is not a guarantee of future results)



Lowest	88.0735
Kay Ctatistics	

107.7869

NAVPU over the past 12 months

Key Statistics	
Volatility, Past 1 Year*	0.012235
Sharpe Ratio**	-0.16
Tracking Error***	0.0004

Top Ten Holdings (%)	
SM Investments Corp	13.44%
SM Prime Holdings Inc	11.32%
BDO Unibank Inc	6.96%
Ayala Land Inc	6.27%
Ayala Corp	6.20%
Bank of the Philippine Islands	5.87%
ICTSI	5.26%
JG Summit Holdings Inc	4.31%
Aboitiz Equity Ventures Inc	4.16%
PLDT Inc	3.86%

# **Cumulative Return**

	1Mo	YTD	1Yr	3Yr
Fund	4.39%	-6.59%	-3.11%	-15.73%
Benchmark	4.24%	-7.57%	-3.96%	-17.49%

<sup>\*</sup>Volatility measures the degree to which the Fund fluctuates on a daily basis vis-à-vis its average return over a period of time.

<sup>\*\*</sup>Sharpe Ratio is used to characterize how well the return of a Fund compensates the investor for the level of risk taken. The higher the number, the better.

<sup>\*\*\*</sup>Tracking error is a measure of the deviation of the Fund's returns from the benchmark. The lower the number, the better.

RELATED PARTY TRANSACTIONS. The Fund has deposits with EastWest Bank amounting to P19.61 million. These investment outlets were approved by the Board of Directors. Likewise, all related party transactions are conducted on best execution and arm's length basis.

OUTLOOK AND STRATEGY. The Philippine Stock Exchange Index slightly gained as investors pressed the risk-on button following the latest US Fed policy meeting. A few beat 2Q corporate earnings report also supported the market. We expect the index to remain vulnerable to external news, economic data releases and foreign fund outflows.

PROSPECTIVE INVESTMENT. The Fund's prospective investments, depending on availability and market development, may include but are not limited to, stocks in the Philippine Stock Exchange Index, Time Deposits, Government Securities and tradable fixed income securities issued by local financial institutions or private corporations.



### **EASTWEST BANKING CORPORATION**

# EASTWEST PHILEQUITY FEEDER FUND KEY INFORMATION AND INVESTMENT DISCLOSURE STATEMENT

# For the Month 31 August 2022

# **FUND FACTS**

Classification:	Equity Feeder Fund	Net Asset Value per Unit (NAVpU):	Php 884.9239
Launch Date:	October 29, 2014	Total Fund NAV:	Php 249.724 million
Min. Initial Investment:	Php10,000.00	Dealing Day:	Daily, up to 12 noon
Min. Additional Investment:	Php1,000.00	Redemption Settlement:	4 banking days from date of redemption
Min. Holding Period:	30 calendar days	Early Redemption Charge:	Php500 or 0.25% of the redemption amount, whichever is higher
Applicable Tax:	20% final tax on interest income from fixed income, money market investments	Valuation:	Marked-to-Market

# FEES\*

Trustee Fee:	Custodianship Fee:	External Audit Fee:	Other Fees:
0.086349%	0.00000%	0.012630%	0.00000%
EastWest Bank - Trust & Asset		SGV	
Management Group			

<sup>\*</sup>Ratio of expense to the quarter's average daily net asset value.

# **INVESTMENT OBJECTIVE AND STRATEGY**

The Fund, operating as a feeder fund, intends to achieve for its participants long-term capital appreciation through investing primarily in a portfolio of listed Philippine equities. The Fund aims to match or exceed the return of the Philippine Stock Exchange Index (PSEi). Toward this end, the Fund shall invest all or substantially its assets in the Philequity Fund, Inc.

# **CLIENT SUITABILITY**

Client profiling process should be performed prior to participating in the Fund to guide the prospective investor if the Fund is suited to his/her investment objectives and risk tolerance. Clients are advised to read the Declaration of Trust/Plan Rules of the Fund, which may be obtained from the Trustee, before deciding to invest.

• The Fund is suitable for investors who: (a) have high risk appetite; and (b) are looking for capital growth over an investment time horizon of at least 5 years through a managed portfolio of equity securities.

# **KEY RISKS AND RISK MANAGEMENT**

# You should not invest in this Fund if you do not understand or are not comfortable with the accompanying risks.

- The target fund, Philequity Fund, employs a risk management policy based on appropriate diversification of investments intended to generate long term appreciation of the Fund.
- Investors may not get back the value of their original investment upon redemption.
- The value of the Fund may rise or fall. You may lose some or all of your investment depending on the performance of the underlying securities. Factors that may affect the performance of these securities include, without limitation, market risks, fluctuations in interest rates, political instability, exchange controls, changes in taxation and foreign investment policies. Some of the key risks associated with the Fund are described below:
- ❖ THE UIT FUND IS NOT A DEPOSIT AND IS NOT INSURED BY THE PHILIPPINE DEPOSIT INSURANCE CORPORATION (PDIC).
- THE RETURNS CANNOT BE GUARANTEED AND HISTORICAL NAVPU IS FOR ILLUSTRATION OF NAVPU MOVEMENTS / FLUCTUATIONS ONLY.
- WHEN REDEEMING, THE PROCEEDS MAY BE WORTH LESS THAN THE ORIGINAL INVESTMENT AND ANY LOSSES WILL BE SOLELY FOR THE ACCOUNT OF THE CLIENT.
- ❖ THE TRUSTEE IS NOT LIABLE FOR ANY LOSS UNLESS UPON WILLFUL DEFAULT, BAD FAITH OR GROSS NEGLIGENCE.

EastWest Bank – Trust & Asset Management Group, 3F EastWest Corporate Center, 5<sup>th</sup> Ave. cor. 23<sup>rd</sup> St., Bonifacio Global City Taguig. Telephone Numbers: (02) 8575-3888 local 3020/3037 Website: <a href="www.eastwestbanker.com">www.eastwestbanker.com</a>. For inquiries or complaints, you may contact EastWest Bank through our 24/7 Customer Service Hotline 8888-1700.

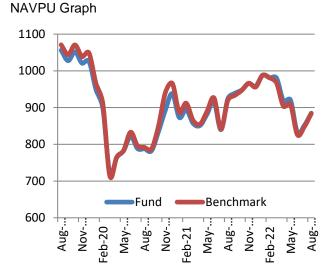
- Counterparty risk Potential or actual losses arising from risks particular to a feeder fund arrangement, as the fund is significantly dependent upon the target fund's communicated investment strategy including excessive concentration as well as timing of data transmittal.
- Market risk Potential or actual losses arising from adverse changes in market prices of securities.
- Liquidity Risk Potential or actual losses arising from the Fund's inability to convert its assets into cash immediately at minimal cost.

NAVPU over the past 12 months

• These are the principal risk factors which may affect the performance of the Fund. If you would like more information before you invest, please consult the most recent Declaration of Trust (DOT). The rights and duties of the investor are in the DOT.

# **FUND PERFORMANCE AND STATISTICS AS OF 31 August 2022**

(Purely for reference purposes and is not a guarantee of future results)



TV/TVI O OVCI TITO PUST 12 IIIOITITIS	
Highest	1005.9904
Lowest	824.1830
Key Statistics	
Volatility, Past 1 Year*	0.011472
Sharpe Ratio**	-0.24
Information Ratio***	-0.13
Portfolio Composition (%)	
PhilEquity Fund	99.27
PhilEquity Fund Top Ten Holdings	(%)
SM Investments Corporation	12.73%
SM Prime Holdings	7.79%
BDO Unibank, Inc.	6.83%
Ayala Land, Inc.	5.97%
Int'l. Container Terminal Services	
Inc.	5.39%
Bank of the Philippine Islands	5.36%
PLDT Inc.	5.29%
Ayala Corporation	4.94%
Aboitiz Equity Ventures	4.47%
JG Summit Holdings Inc	3.81%

# Cumulative Return

	1Mo	YTD	1Yr	3Yr
Fund	3.98%	-7.66%	-4.28%	-16.21%
Benchmark	4.24%	-7.57%	-3.96%	-17.49%

<sup>\*</sup>Volatility measures the degree to which the Fund fluctuates on a daily basis vis-à-vis its average return over a period of time.

# **OTHER DISCLOSURES**

<sup>\*\*</sup>Sharpe Ratio is used to characterize how well the return of a Fund compensates the investor for the level of risk taken. The higher the number, the better.

<sup>\*\*\*</sup>Information Ratio measures reward-to-risk efficiency of the portfolio relative to the benchmark. The higher the number, the higher the reward per unit of risk.

RELATED PARTY TRANSACTIONS. The Fund's target fund (PhilEquity Fund, Inc.) has holdings of East West Banking Corporation common shares.

OUTLOOK AND STRATEGY. Local stocks slightly gained as investors pressed the risk-on button following the latest US Fed policy meeting. A few beat 2Q corporate earnings report also supported the market. We expect the stock market to remain vulnerable to external news, economic data releases and foreign fund outflows.

PROSPECTIVE INVESTMENT. The Fund's prospective investments, depending on availability and market development, may include but are not limited to, PhilEquity Fund, Time Deposits, Government Securities and tradable fixed income securities issued by local financial institutions or private corporations. Investment in the PhilEquity Fund may amount up to 100% of total assets but shall not fall below 90% of total assets of the Fund.



# **EASTWEST BANKING CORPORATION**

# **EASTWEST S&P 500 INDEX EQUITY FEEDER FUND** KEY INFORMATION AND INVESTMENT DISCLOSURE STATEMENT

# For the Month 31 August 2022

# **FUND FACTS**

Classification:	Equity Feeder Fund	Net Asset Value per Unit (NAVpU):	USD 139.6212
Launch Date:	April 23, 2020	Total Fund NAV:	USD 2.050 million
Min. Initial Investment:	USD 500.00	Dealing Day:	Daily, up to 12 noon
Min. Additional Investment:	USD 200.00	Redemption Settlement:	5 banking days from date of redemption
Min. Holding Period:	30 calendar days	Early Redemption Charge:	USD 10 or 0.25% of the redemption amount, whichever is higher
Applicable Tax:	15% final tax on interest income from fixed income, money market investments, 30% withholding tax on target fund's dividends	Valuation:	Marked-to-Market

# FEES

Trustee Fee:	Custodianship Fee:	External Audit Fee:	Other Fees:
0.043099%	0.000000%	0.039775%	0.002486%
EastWest Bank - Trust & Asset		SGV	
Management Group			

<sup>\*</sup>Ratio of expense to the quarter's average daily net asset value.

# **INVESTMENT OBJECTIVE AND STRATEGY**

The Fund, operating as a feeder fund, intends to achieve for its investors long-term capital appreciation through investing primarily in a portfolio of listed United States of America equities. The Fund aims to match or exceed the return of the S&P 500 Index (SPX). Toward this end, the Fund shall invest all or substantially its assets in the iShares Core S&P 500 Exchange Traded Fund (ETF).

# **CLIENT SUITABILITY**

Client profiling process should be performed prior to participating in the Fund to guide the prospective investor if the Fund is suited to his/her investment objectives and risk tolerance. Clients are advised to read the Declaration of Trust/Plan Rules of the Fund, which may be obtained from the Trustee, before deciding to invest.

The Fund is suitable for investors who: (a) have high risk appetite; and (b) are looking for capital growth over an investment time horizon of at least 5 years through a managed portfolio of equity securities.

# **KEY RISKS AND RISK MANAGEMENT**

# You should not invest in this Fund if you do not understand or are not comfortable with the accompanying risks.

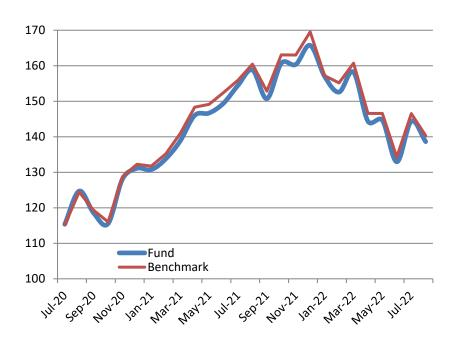
- The target fund, iShares Core S&P 500 Exchange Traded Fund, employs a risk management policy based on appropriate diversification of investments intended to generate long term appreciation of the Fund.
- Investors may not get back the value of their original investment upon redemption.
- The value of the Fund may rise or fall. You may lose some or all of your investment depending on the performance of the underlying securities. Factors that may affect the performance of these securities include, without limitation,
- THE UIT FUND IS NOT A DEPOSIT AND IS NOT INSURED BY THE PHILIPPINE DEPOSIT INSURANCE CORPORATION (PDIC).
- THE RETURNS CANNOT BE GUARANTEED AND HISTORICAL NAVPU IS FOR ILLUSTRATION OF NAVPU **MOVEMENTS / FLUCTUATIONS ONLY.**
- WHEN REDEEMING, THE PROCEEDS MAY BE WORTH LESS THAN THE ORIGINAL INVESTMENT AND ANY LOSSES WILL BE SOLELY FOR THE ACCOUNT OF THE CLIENT.
- THE TRUSTEE IS NOT LIABLE FOR ANY LOSS UNLESS UPON WILLFUL DEFAULT, BAD FAITH OR GROSS **NEGLIGENCE.**

EastWest Bank – Trust & Asset Management Group, 3F EastWest Corporate Center, 5th Ave. cor. 23rd St., Bonifacio Global City Taguig. Telephone Numbers: (02) 8575-3888 local 3020/3037 Website: www.eastwestbanker.com. For inquiries or complaints, you may contact EastWest Bank through our 24/7 Customer Service Hotline 8888-1700.

market risks, fluctuations in interest rates, political instability, exchange controls, changes in taxation and foreign investment policies. Some of the key risks associated with the Fund are described below:

- Counterparty risk Potential or actual losses arising from risks particular to a feeder fund arrangement, as the fund is significantly dependent upon the target fund's communicated investment strategy including excessive concentration as well as timing of data transmittal.
- Market risk Potential or actual losses arising from adverse changes in market prices of securities.
- Liquidity Risk Potential or actual losses arising from the Fund's inability to convert its assets into cash immediately at minimal cost.
- These are the principal risk factors which may affect the performance of the Fund. If you would like more information before you invest, please consult the most recent Declaration of Trust (DOT). The rights and duties of the investor are in the DOT.

# FUND PERFORMANCE AND STATISTICS AS OF 31 August 2022 (Purely for reference purposes and is not a guarantee of future results) NAVPU Graph



Returns		Cumulative		
	1Mo	YTD	1Yr	3Yr
Fund	-3.98%	-16.36%	-12.71%	N.A.
Benchmark	-4.24%	-17.02%	-12.55%	N.A.

NAVPU over the past 12 months				
Highest	166.70			
Lowest	129.13			
Key Statistics				
Volatility, Past 1 Year*	0.01			
Sharpe Ratio** Information Ratio***	0.00			
information Ratio	0.00			
Portfolio Composition (%	%)			
iShares Core S&P 500 ETF	94.32%			
Time Deposit	5.68%			
iShares Core S&P 500 Top Ten Holdings (%)	ETF			
Apple Inc	7.23%			
Microsoft Corp	5.85%			
Amazon.com, Inc	3.32%			
Tesla Inc	2.08%			
Alphabet Inc Class A	1.95%			
Alphabet Inc Class C Berkshire Hathaway	1.80%			
Inc UnitedHealth Group	1.52%			
Inc	1.46%			
Johnson & Johnson	1.27%			
Exxon Mobil Corp	1.20%			

EastWest Bank – Trust & Asset Management Group, 3F EastWest Corporate Center, 5<sup>th</sup> Ave. cor. 23<sup>rd</sup> St., Bonifacio Global City Taguig. Telephone Numbers: (02) 8575-3888 local 3020/3037 Website: <a href="www.eastwestbanker.com">www.eastwestbanker.com</a>. For inquiries or complaints, you may contact EastWest Bank through our 24/7 Customer Service Hotline 8888-1700.

<sup>\*</sup>Volatility measures the degree to which the Fund fluctuates on a daily basis vis-à-vis its average return over a period of time.

<sup>\*\*</sup>Sharpe Ratio is used to characterize how well the return of a Fund compensates the investor for the level of risk taken. The higher the number, the better.

\*\*\*Information Ratio measures reward-to-risk efficiency of the portfolio relative to the benchmark. The higher the number, the higher the reward per unit of risk.

# **OTHER DISCLOSURES**

RELATED PARTY TRANSACTIONS. The Fund has deposits with EastWest Bank amounting to USD116,521. These investment outlets were approved by the Board of Directors. Likewise, all related party transactions are conducted on best execution and arm's length basis.

OUTLOOK AND STRATEGY. US stocks made a good run last month albeit not enough to recover year-to-date losses. The rally was instigated by market expectation for a less aggressive key rate hikes by the Fed for the rest of the year as it balances inflation and growth targets. Moreover, better-than-expected 2<sup>nd</sup> quarter earnings by big tech firms attracted investors.

PROSPECTIVE INVESTMENT. The Fund's prospective investments, depending on availability and market development, may include but are not limited to, iShares Core S&P 500 ETF, Time Deposits, Government Securities and tradable fixed income securities issued by local financial institutions or private corporations. Investment in the iShares Core S&P 500 ETF may amount up to 100% of total assets but shall not fall below 90% of total assets of the Fund.