

EASTWEST PESO MONEY MARKET FUND KEY INFORMATION AND INVESTMENT DISCLOSURE STATEMENT

For the Month 30 October 2020

FUND FACTS

Classification:	Peso Money Market	Net Asset Value per Unit (NAVPU):	P1,383.2391
Launch Date:	1 March 2007	Total Fund NAV:	P467.391 million
Min. Initial Investment:	P10,000	Dealing Day:	Daily, up to 12 noon
Min. Additional	P1,000	Redemption Settlement:	Next banking day from date of
Investment:			redemption
Min. Holding Period:	None	Early Redemption Charge:	Not Applicable
Applicable Tax:	20% Final Tax	Valuation:	Marked-to-Market

FEES*

Trustee Fee:	Custodianship Fee:	External Audit Fee:	Other Fees:
0.021468%	0.00000%	0.00000%	0.000000%
EastWest Bank - TAMG	LAND BANK	SGV	

^{*}Ratio of expense to the quarter's average daily net asset value.

INVESTMENT OBJECTIVE AND STRATEGY

The Fund aims to provide its participants with enhanced yields for their short-term liquidity needs by investing in a portfolio of bank deposits with maximum time to maturity of twelve months. The Fund's benchmark is 100% Philippine 30-Day Special Savings Rate (net of withholding tax).

CLIENT SUITABILITY

A client profiling process should be performed prior to participating in the Fund to guide the prospective investor if the Fund is suited to his/her investment objectives and risk tolerance. Clients are advised to read the Declaration of Trust/Plan Rules of the Fund, which may be obtained from the Trustee, before deciding to invest.

The Fund is suitable for investors who:

- Have a conservative risk appetite
- Are looking for current income over an investment time horizon of at least thirty days

KEY RISKS AND RISK MANAGEMENT

You should not invest in this Fund if you do not understand or are not comfortable with the accompanying risks.

- Investors may not get back the value of their original investment upon redemption.
- The value of the Fund may rise or fall. You may lose some or all of your investment depending on the performance of the underlying securities. Factors that may affect the performance of these securities include, without limitation, market risks, fluctuations in interest rates, political instability, exchange controls, changes in taxation and foreign investment policies. Some of the key risks associated with the Fund are described below:
 - Inflation risk Potential or actual loss of purchasing power arising from the inability of the Fund's return to keep pace with the rate of increase of the prices of goods and services.
- ❖ THE UIT FUND IS NOT A DEPOSIT AND IS NOT INSURED BY THE PHILIPPINE DEPOSIT INSURANCE CORPORATION (PDIC)
- ❖ THE RETURNS CANNOT BE GUARANTEED AND HISTORICAL NAVPU IS FOR ILLUSTRATION OF NAVPU MOVEMENTS / FLUCTUATIONS ONLY
- ❖ WHEN REDEEMING, THE PROCEEDS MAY BE WORTH LESS THAN THE ORIGINAL INVESTMENT AND ANY LOSSES WILL BE SOLELY FOR THE ACCOUNT OF THE CLIENT
- ❖ THE TRUSTEE IS NOT LIABLE FOR ANY LOSS UNLESS UPON WILLFUL DEFAULT, BAD FAITH OR GROSS NEGLIGENCE

EastWest Bank – Trust and Asset Management Group, 3F EastWest Corporate Center, 5th Avenue corner 23rd St., Bonifacio Global City, Taguig City | Telephone Numbers: (02)85753888 local 3020/3037 | Website: www.eastwestbanker.com. For inquiries or complaints, you may contact EastWest Bank through our 24/7 Customer Service Hotline 8888-1700.

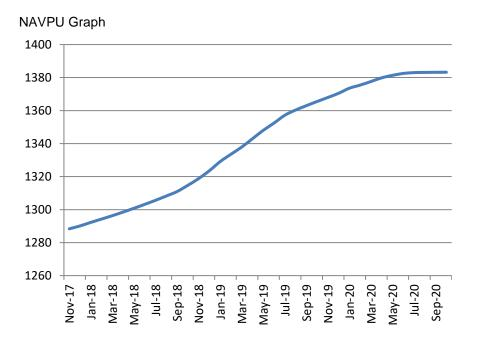
- Credit risk Potential or actual losses arising from inability of borrower to pay principal and/or interest on deposits in a timely manner.
- Reinvestment risk Potential or actual losses from reinvesting interest earnings at a rate lower than the original investment.

These are the principal risk factors which may affect the performance of the Fund. If you would like more information before you invest, please consult the most recent Declaration of Trust (DOT). The rights and duties of the investor are in the DOT.

• The Fund aims to prevent loss of principal at all times by staying invested in deposits only.

FUND PERFORMANCE AND STATISTICS AS OF 30 OCTOBER 2020

(Purely for reference purposes and is not a guarantee of future results)



NAVPU over the past 12 months			
Highest	1,383.2440		
Lowest	1,365.8208		
Key Statistics			
Weighted Ave. Duration	0.04		
Volatility, Past 1 Year*	0.000059		
Sharpe Ratio**	-6.28		
Information Ratio***	NA		
Portfolio Composition (%)			
Deposits in Own Bank	7.83		
Deposits in Other Banks	92.17		
Total	100.00		

Cumulative Return Annualized Retur				ed Return	
	1Mo	YTD	1Yr	3Yrs	5Yrs
Fund	0.00%	0.93%	1.30%	2.44%	2.08%
Benchmark***	NA	NA	NA	NA	NA

Top 1 Ive Holdings (70)	
TD - Other Bank	14.44
TD - Other Bank	14.41
TD - Other Bank	14.34
TD - Other Bank	13.91
TD - Other Bank	13.69

Top Five Holdings (%)

OTHER DISCLOSURES

RELATED PARTY TRANSACTIONS. The Fund has deposit placements with EastWest Bank amounting to P36.615 million. The investment outlets were approved by the Board of Directors. All related party transactions are conducted on a best execution and arm's length basis.

OUTLOOK AND STRATEGY. The Fund will maintain its capital preservation mandate by investing mainly in high-yield bank deposits and special savings accounts.

PROSPECTIVE INVESTMENTS. The Fund's prospective investments, depending on availability and market development, may include bank term deposits, and special savings accounts.

^{*}Volatility measures the degree to which the Fund fluctuates on a daily basis vis-à-vis its average return over a period of time.

^{**}Sharpe Ratio is used to characterize how well the return of a Fund compensates the investor for the level of risk taken. The higher the number, the better.

^{***}Information Ratio measures reward-to-risk efficiency of the portfolio relative to the benchmark. The higher the number, the higher the reward per unit of risk.



EASTWEST PESO SHORT TERM FUND KEY INFORMATION AND INVESTMENT DISCLOSURE STATEMENT

For the Month 30 October 2020

FUND FACTS

Classification:	Peso Money Market	Net Asset Value per Unit (NAVPU):	P112.3148
Launch Date:	1 June 2016	Total Fund NAV:	P748.556 million
Min. Initial Investment:	P10,000	Dealing Day:	Daily, up to 12 noon
Min. Additional	P1,000	Redemption Settlement:	Next banking day from date of
Investment:			redemption
Min. Holding Period:	None	Early Redemption Charge:	Not Applicable
Applicable Tax:	20% Final Tax	Valuation:	Marked-to-Market

FEES*

Trustee Fee:	Custodianship Fee:	External Audit Fee:	Other Fees:
0.021582%	0.009828%	0.00000%	0.000000%
EastWest Bank – TAMG	LAND BANK	SGV	

^{*}Ratio of expense to the quarter's average daily net asset value.

INVESTMENT OBJECTIVE AND STRATEGY

The Fund aims to provide its participants liquidity and stable income derived from diversified portfolio of fixed income instruments. The Fund's benchmark is the Bloomberg Philippine Sovereign Bond Index Money Market.

CLIENT SUITABILITY

A client profiling process should be performed prior to participating in the Fund to guide the prospective investor if the Fund is suited to his/her investment objectives and risk tolerance. Clients are advised to read the Declaration of Trust/Plan Rules of the Fund, which may be obtained from the Trustee, before deciding to invest.

The Fund is suitable for investors who:

- Have a moderate risk appetite
- Are looking for stable income over an investment time horizon of at least thirty days

KEY RISKS AND RISK MANAGEMENT

You should not invest in this Fund if you do not understand or are not comfortable with the accompanying risks.

- Investors may not get back the value of their original investment upon redemption.
- The value of the Fund may rise or fall. You may lose some or all of your investment depending on the performance
 of the underlying securities. Factors that may affect the performance of these securities include, without limitation,
 market risks, fluctuations in interest rates, political instability, exchange controls, changes in taxation and foreign
 investment policies. Some of the key risks associated with the Fund are described below:
 - Market risk Potential or actual losses arising from adverse changes in market prices of securities.
 - Inflation risk Potential or actual loss of purchasing power arising from the inability of the Fund's return to keep in pace with the rate of increase of the prices of goods and services.
- ❖ THE UIT FUND IS NOT A DEPOSIT AND IS NOT INSURED BY THE PHILIPPINE DEPOSIT INSURANCE CORPORATION (PDIC)
- ❖ THE RETURNS CANNOT BE GUARANTEED AND HISTORICAL NAVPU IS FOR ILLUSTRATION OF NAVPU MOVEMENTS / FLUCTUATIONS ONLY
- ❖ WHEN REDEEMING, THE PROCEEDS MAY BE WORTH LESS THAN THE ORIGINAL INVESTMENT AND ANY LOSSES WILL BE SOLELY FOR THE ACCOUNT OF THE CLIENT
- ❖ THE TRUSTEE IS NOT LIABLE FOR ANY LOSS UNLESS UPON WILLFUL DEFAULT, BAD FAITH OR GROSS NEGLIGENCE

EastWest Bank – Trust and Asset Management Group, 3F EastWest Corporate Center, 5th Avenue corner 23rd St., Bonifacio Global City, Taguig City | Telephone Numbers: (02) 85753888 local 3020/3037 | Website: www.eastwestbanker.com. For inquiries or complaints, you may contact EastWest Bank through our 24/7 Customer Service Hotline 8888-1700.

- Credit risk Potential or actual losses arising from inability of borrower to pay principal and/or interest on deposits in a timely manner.
- Reinvestment risk Potential or actual losses from reinvesting interest earnings at a rate lower than the original investment.

These are the principal risk factors which may affect the performance of the Fund. If you would like more information before you invest, please consult the most recent Declaration of Trust (DOT). The rights and duties of the investor are in the DOT.

The Fund employs a risk management policy based on duration. Duration measures the sensitivity of NAVpU to interest rate movements. As interest rates rise, bond prices fall. The higher the duration, the more the NAVpU will fluctuate in relation to changes in interest rates.

FUND PERFORMANCE AND STATISTICS AS OF 30 OCTOBER 2020

(Purely for reference purposes and is not a guarantee of future results) NAVPU Graph



NAVPU over the past 12 mo	nths
Highest	112.3275
Lowest	108.9278
Key Statistics	
Weighted Ave. Duration	0.87
Volatility, Past 1 Year*	0.000357
Sharpe Ratio**	2.08
Information Ratio***	-2.16
Portfolio Composition (%)	
Cash	8.76
Government Securities	91.24
Corporate Bonds	0.00
Total	100.00

Cumulative Return				Annualize	ed Return
	1Mo	YTD	1Yr	3Yrs	5Yrs
Fund	0.12%	2.64%	3.10%	3.34%	NA
Benchmark****	0.15%	3.53%	4.14%	NA	NA

Top Five Holdings (%)	
RTB 3-10	17.09
RTB 5-11	13.70
FXTN 3-23	9.25
RTB 3-9	6.67
FXTN 7-57	6.61

OTHER DISCLOSURES

RELATED PARTY TRANSACTIONS. The Fund has deposit placements with EastWest Bank amounting to P66.631 million. The investment outlets were approved by the Board of Directors. All related party transactions are conducted on a best execution and arm's length basis.

OUTLOOK AND STRATEGY. The BSP held policy rates for the second straight meeting in October as it waits for its previous adjustments to transmit to the real economy. Monetary policies are seen to remain accommodative given manageable inflation and limited fiscal response thus far to pandemic relief efforts. The Fund looks to invest in liquid fixed income securities and maintain portfolio duration within acceptable limits.

PROSPECTIVE INVESTMENTS. The Fund's prospective investments may include securities issued or guaranteed by the Philippine government, tradable securities issued by financial institutions or private corporations, marketable instruments and loans that are traded in an organized exchange, bank deposits, similar collective investment vehicles subject to existing BSP regulations, and such other investment outlets/categories the BSP allow.

^{*}Volatility measures the degree to which the Fund fluctuates on a daily basis vis-à-vis its average return over a period of time.

^{**}Sharpe Ratio is used to characterize how well the return of a Fund compensates the investor for the level of risk taken. The higher the number, the better.

^{***}Information Ratio measures reward-to-risk efficiency of the portfolio relative to the benchmark. The higher the number, the higher the reward per unit of risk.

^{****}New benchmark approved October 31, 2019



EASTWEST PESO LONG TERM BOND FUND KEY INFORMATION AND INVESTMENT DISCLOSURE STATEMENT

For the Month 30 October 2020

FUND FACTS

Classification:	Peso Bond Fund	Net Asset Value per Unit (NAVPU):	P1,769.3674
Launch Date:	1 March 2007	Total Fund NAV:	P341.148 million
Min. Initial Investment:	P50,000	Dealing Day:	Daily, up to 12 noon
Min. Additional Investment:	P1,000	Redemption Settlement:	Next banking day from date of redemption
Min. Holding Period:	180 calendar days	Early Redemption Charge:	P500 or 0.25% of the amount withdrawn, whichever is higher.
Applicable Tax:	20% Final Tax	Valuation:	Marked-to-Market

FEES*

Trustee Fee:	Custodianship Fee:	External Audit Fee:	Other Fees:
0.086126%	0.010918%	0.00000%	0.000000%
EastWest Bank - TAMG	LAND BANK	SGV	

^{*}Ratio of expense to the quarter's average daily net asset value.

INVESTMENT OBJECTIVE AND STRATEGY

The Fund aims to provide for its participants the potential to earn higher long-term returns by investing in a diversified portfolio of deposits and tradable debt securities issued by Philippine corporations, government and its agencies. The Fund has an average total portfolio duration of more than five years. The Fund's benchmark is the Bloomberg Philippine Sovereign Bond Index AI.

CLIENT SUITABILITY

A client profiling process should be performed prior to participating in the Fund to guide the prospective investor if the Fund is suited to his/her investment objectives and risk tolerance. Clients are advised to read the Declaration of Trust/Plan Rules of the Fund, which may be obtained from the Trustee, before deciding to invest.

The Fund is suitable for investors who:

- Have an aggressive risk appetite
- Are looking for long-term capital growth over an investment time horizon of at least five years

KEY RISKS AND RISK MANAGEMENT

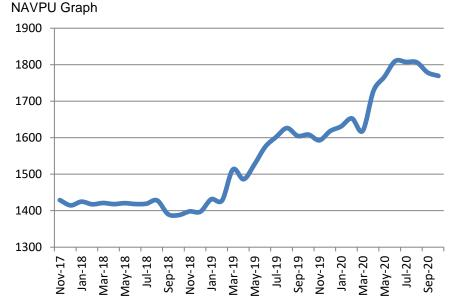
You should not invest in this Fund if you do not understand or are not comfortable with the accompanying risks.

- Investors may not get back the value of their original investment upon redemption.
- The value of the Fund may rise or fall. You may lose some or all of your investment depending on the performance
 of the underlying securities. Factors that may affect the performance of these securities include, without limitation,
 market risks, fluctuations in interest rates, political instability, exchange controls, changes in taxation and foreign
 investment policies. Some of the key risks associated with the Fund are described below:
 - Market risk Potential or actual losses arising from adverse changes in market prices of securities.
 - Liquidity risk Potential or actual losses arising from the Fund's inability to convert its assets into cash immediately at minimal cost.
 - Credit risk Potential or actual losses arising from inability of borrower to pay principal and/or interest in a timely manner on loans, bonds and other debt securities.
- ❖ THE UIT FUND IS NOT A DEPOSIT AND IS NOT INSURED BY THE PHILIPPINE DEPOSIT INSURANCE CORPORATION (PDIC)
- ❖ THE RETURNS CANNOT BE GUARANTEED AND HISTORICAL NAVPU IS FOR ILLUSTRATION OF NAVPU MOVEMENTS / FLUCTUATIONS ONLY
- ❖ WHEN REDEEMING, THE PROCEEDS MAY BE WORTH LESS THAN THE ORIGINAL INVESTMENT AND ANY LOSSES WILL BE SOLELY FOR THE ACCOUNT OF THE CLIENT
- **❖ THE TRUSTEE IS NOT LIABLE FOR ANY LOSS UNLESS UPON WILLFUL DEFAULT, BAD FAITH OR GROSS NEGLIGENCE**

These are the principal risk factors which may affect the performance of the Fund. If you would like more information before you invest, please consult the most recent Declaration of Trust (DOT). The rights and duties of the investor are in the DOT.

The Fund employs a risk management policy based on duration. Duration measures the sensitivity of NAVPU to
interest rate movements. As interest rates rise, bond prices fall. The higher the duration, the more the NAVPU will
fluctuate in relation to changes in interest rates.

FUND PERFORMANCE AND STATISTICS AS OF 30 OCTOBER 2020 (Purely for reference purposes and is not a guarantee of future results)



	Cumulative Return			Annualiz	ed Return
	1Mo	YTD	1Yr	3Yrs	5Yrs
Fund	-0.53%	9.34%	10.01%	7.26%	4.26%
Benchmark****	0.23%	11.61%	13.35%	NA	NA

NAVPU over the past 12 mg	onths
Highest	1,829.5948
Lowest	1,573.5616
Key Statistics	
Weighted Ave. Duration	6.76
Volatility, Past 1 Year*	0.004153
Sharpe Ratio**	1.21
Information Ratio***	-1.02
Portfolio Composition (%)	
Cash	7.21
Government Securities	92.79
Corporate Bonds	0.00
Total	100.00
Top Five Holdings (%)	

26.88

20.53

14.67

13.90

10.91

FXTN 20-23

FXTN 10-65

FXTN 10-63

FXTN 10-64

RTB 5-13

OTHER DISCLOSURES

RELATED PARTY TRANSACTIONS. The Fund has deposits with EastWest Bank amounting to P24.439 million. The investment outlets were approved by the Board of Directors. All related party transactions are conducted on a best execution and arm's length basis.

OUTLOOK AND STRATEGY The BSP held policy rates for the second straight meeting in October as it waits for its previous adjustments to transmit to the real economy. Monetary policies are seen to remain accommodative given manageable inflation and limited fiscal response thus far to pandemic relief efforts. The Fund looks to invest in liquid fixed income securities and maintain portfolio duration within acceptable limits.

PROSPECTIVE INVESTMENTS. The Fund's prospective investments include securities issued by or guaranteed by the Philippine government, marketable fixed income securities issued or guaranteed by corporations and traded in an organized exchange, securities issued or guaranteed by any government of a foreign country or any political subdivision of a foreign country, securities issued or guaranteed by any supranational entity, loans traded in an organized exchanged, savings and time deposits in any bank or financial institution, and other tradable investment outlets categories as the BSP may allow.

EastWest Bank – Trust and Asset Management Group, 3F EastWest Corporate Center, 5th Avenue corner 23rd St., Bonifacio Global City, Taguig City | Telephone Numbers: (02) 85753888 local 3020/3037 | Website: www.eastwestbanker.com. For inquiries or complaints, you may contact EastWest Bank through our 24/7 Customer Service Hotline 8888-1700.

^{*}Volatility measures the degree to which the Fund fluctuates on a daily basis vis-à-vis its average return over a period of time.

^{**}Sharpe Ratio is used to characterize how well the return of a Fund compensates the investor for the level of risk taken. The higher the number, the better.

^{***}Information Ratio measures reward-to-risk efficiency of the portfolio relative to the benchmark. The higher the number, the higher the reward per unit of risk.

^{****}New benchmark approved October 31, 2019



EASTWEST PESO INTERMEDIATE TERM BOND FUND KEY INFORMATION AND INVESTMENT DISCLOSURE STATEMENT

For the Month 30 October 2020

FUND FACTS

Classification:	Peso Bond Fund	Net Asset Value per Unit (NAVPU):	P2,117.1652
Launch Date:	18 February 2005	Total Fund NAV:	P377.344 million
Min. Initial Investment	P10,000	Dealing Day:	Daily, up to 12 noon
Min. Additional Investment:	P1,000	Redemption Settlement:	Next banking day from date of redemption
Min. Holding Period:	30 calendar days	Early Redemption Charge:	P500 or 0.25% of the amount withdrawn, whichever is higher
Applicable Tax:	20% Final Tax	Valuation:	Marked-to-Market

FEES*

Trustee Fee:	Custodianship Fee:	External Audit Fee:	Other Fees:
0.086143%	0.011928%	0.00000%	0.000000%
EastWest Bank – TAMG	LAND BANK	SGV	

^{*}Ratio of expense to the quarter's average daily net asset value.

INVESTMENT OBJECTIVE AND STRATEGY

The Fund aims to provide for its participants the potential to earn intermediate-term returns higher than traditional bank deposits. The Fund maintains a total portfolio duration of more than one year to less than three years. The Fund's benchmark is the Bloomberg Philippine Sovereign Bond Index 1-3 Year.

CLIENT SUITABILITY

A client profiling process should be performed prior to participating in the Fund to guide the prospective investor if the Fund is suited to his/her investment objectives and risk tolerance. Clients are advised to read the Declaration of Trust/Plan Rules of the Fund, which may be obtained from the Trustee, before deciding to invest.

The Fund is suitable for investors who:

- Have a moderate risk appetite
- Are looking for capital growth over an investment time horizon of at least three years

KEY RISKS AND RISK MANAGEMENT

You should not invest in this Fund if you do not understand or are not comfortable with the accompanying risks.

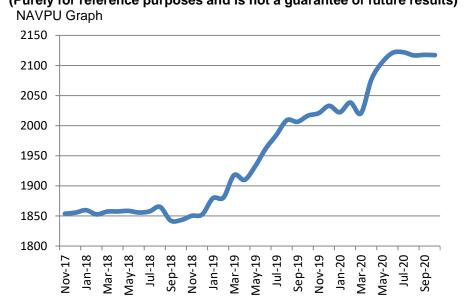
- Investors may not get back the value of their original investment.
- The value of the Fund may rise or fall. You may lose some or all of your investment depending on the performance of the underlying securities. Factors that may affect the performance of these securities include, without limitation, market risks, fluctuations in interest rates, political instability, exchange controls, changes in taxation and foreign investment policies. Some of the key risks associated with the Fund are described below:
 - o Market risk Potential or actual losses arising from adverse changes in market prices of securities.
 - Liquidity risk Potential or actual losses arising from the Fund's inability to convert its assets into cash immediately at minimal cost.
- ❖ THE UIT FUND IS NOT A DEPOSIT AND IS NOT INSURED BY THE PHILIPPINE DEPOSIT INSURANCE CORPORATION (PDIC)
- ❖ THE RETURNS CANNOT BE GUARANTEED AND HISTORICAL NAVPU IS FOR ILLUSTRATION OF NAVPU MOVEMENTS / FLUCTUATIONS ONLY
- ❖ WHEN REDEEMING, THE PROCEEDS MAY BE WORTH LESS THAN THE ORIGINAL INVESTMENT AND ANY LOSSES WILL BE SOLELY FOR THE ACCOUNT OF THE CLIENT
- ❖ THE TRUSTEE IS NOT LIABLE FOR ANY LOSS UNLESS UPON WILLFUL DEFAULT, BAD FAITH OR GROSS NEGLIGENCE

 Credit risk – Potential or actual losses arising from inability of borrower to pay principal and/or interest in a timely manner on loans, bonds and other debt securities.

These are the principal risk factors which may affect the performance of the Fund. If you would like more information before you invest, please consult the most recent Declaration of Trust (DOT). The rights and duties of the investor are in the DOT.

 The Fund employs a risk management policy based on duration. Duration measures the sensitivity of NAVPU to interest rate movements. As interest rates rise, bond prices fall. The higher the duration, the more the NAVPU will fluctuate in relation to changes in interest rates.

FUND PERFORMANCE AND STATISTICS AS OF 30 OCTOBER 2020 (Purely for reference purposes and is not a guarantee of future results)



NAVPO over the past 12 m	10111115
Highest	2,126.6772
Lowest	2,010.9305
Key Statistics	
Weighted Ave. Duration	2.49
Volatility, Past 1 Year*	0.001281
Sharpe Ratio**	1.49
Information Ratio***	-1.29
Portfolio Composition (%)	
Cash	16.86
Government Securities	83.14
Corporate Bonds	0.00
Total	100.00
·	·
Top Five Holdings (%)	

NIAVDLL over the pact 12 months

	Cum	Cumulative Return			ed Return
	1Mo	YTD	1Yr	3Yrs	5Yrs
Fund	-0.02%	4.14%	4.98%	4.35%	3.05%
Benchmark****	0.23%	6.18%	7.07%	NA	NA

_ rop rive Holdings ((%)
RTB 5-12	29.25
FXTN 7-61	14.67
RTB 5-11	13.85
RTB 5-13	13.22
TD - Other Bank	11.47

^{*}Volatility measures the degree to which the Fund fluctuates on a daily basis vis-à-vis its average return over a period of time.

OTHER DISCLOSURES

RELATED PARTY TRANSACTIONS. The Fund has deposits with EastWest Bank amounting to P20.309 million. The investment outlets were approved by the Board of Directors. All related party transactions are conducted on a best execution and arm's length basis.

OUTLOOK AND STRATEGY. The BSP held policy rates for the second straight meeting in October as it waits for its previous adjustments to transmit to the real economy. Monetary policies are seen to remain accommodative given manageable inflation and limited fiscal response thus far to pandemic relief efforts. The Fund looks to invest in liquid fixed income securities and maintain portfolio duration within acceptable limits.

PROSPECTIVE INVESTMENTS. The Fund's prospective investments include securities issued by or guaranteed by the Philippine government, marketable fixed income securities issued by corporations and traded in an organized exchange, securities issued by or guaranteed by any government of a foreign country or any political subdivision of a foreign country, securities issued by any supranational entity, loans traded in an organized exchange, savings and time deposits in any bank or financial institution, and other tradable investment outlets categories as the BSP may allow.

^{**}Sharpe Ratio is used to characterize how well the return of a Fund compensates the investor for the level of risk taken. The higher the number, the better.

^{***}Information Ratio measures reward-to-risk efficiency of the portfolio relative to the benchmark. The higher the number, the higher the reward per unit of risk.

^{****}New benchmark approved October 31, 2019



EASTWEST DOLLAR INTERMEDIATE TERM BOND FUND KEY INFORMATION AND INVESTMENT DISCLOSURE STATEMENT

For the Month 30 October 2020

FUND FACTS

Classification:	US Dollar Bond Fund	Net Asset Value per Unit (NAVPU):	USD 144.6763
Launch Date:	18 March 2005	Total Fund NAV:	USD 5.265 million
Minimum Initial Investment:	USD 2,000	Dealing Day:	Daily, up to 12 noon
Minimum Additional investment:	USD 200	Redemption Settlement:	3 banking days from date of redemption
Minimum Holding Period:	30 calendar days	Early Redemption Charge:	USD 10.00 or 0.25% of the amount withdrawn, whichever is higher
Applicable Tax:	15% Final Tax	Valuation:	Marked-to-Market

FEES*

Trustee Fee:	Custodianship Fee:	External Audit Fee:	Other Fees:
0.042864%	0.009666%	0.00000%	0.000000%
EastWest Bank - TAMG	LAND BANK	SGV	

^{*}Ratio of expense to the quarter's average daily net asset value.

INVESTMENT OBJECTIVE AND STRATEGY

The Fund aims to achieve for its participants the potential to earn enhanced intermediate-term returns by investing in sovereign bonds issued by the Republic of the Philippines and other countries, corporate notes and bonds, term deposits and other tradable instruments. The Fund maintains a total portfolio duration of up to three years. The Fund's benchmark is the 25% Bloomberg Barclays EM USD Sovereign: Philippines Total Return Index + 75% Average Philippine US Dollar Savings Deposit Rate.

CLIENT SUITABILITY

A client profiling process should be performed prior to participating in the Fund to guide the prospective investor if the Fund is suited to his/her investment objectives and risk tolerance. Clients are advised to read the Declaration of Trust/Plan Rules of the Fund, which may be obtained from the Trustee, before deciding to invest.

The Fund is suitable for investors who:

- Have a moderate risk appetite
- · Are looking for capital growth over an investment time horizon of at least three years

KEY RISKS AND RISK MANAGEMENT

You should not invest in this Fund if you do not understand or are not comfortable with the accompanying risks.

- Investors may not get back the value of their original investment.
- The value of the Fund may rise or fall. You may lose some or all of your investment depending on the performance of the underlying securities. Factors that may affect the performance of these securities include, without limitation, market risks, fluctuations in interest rates, political instability, exchange controls, changes in taxation and foreign investment policies. Some of the key risks associated with the Fund are described below:
 - Market risk Potential or actual losses arising from adverse changes in market prices of securities.
 - Liquidity risk Potential or actual losses arising from the Fund's inability to convert its assets into cash immediately at minimal cost.
- ❖ THE UIT FUND IS NOT A DEPOSIT AND IS NOT INSURED BY THE PHILIPPINE DEPOSIT INSURANCE CORPORATION (PDIC)
- ❖ THE RETURNS CANNOT BE GUARANTEED AND HISTORICAL NAVPU IS FOR ILLUSTRATION OF NAVPU MOVEMENTS / FLUCTUATIONS ONLY
- ❖ WHEN REDEEMING, THE PROCEEDS MAY BE WORTH LESS THAN THE ORIGINAL INVESTMENT AND ANY LOSSES WILL BE SOLELY FOR THE ACCOUNT OF THE CLIENT
- ❖ THE TRUSTEE IS NOT LIABLE FOR ANY LOSS UNLESS UPON WILLFUL DEFAULT, BAD FAITH OR GROSS NEGLIGENCE

EastWest Bank – Trust and Asset Management Group, 3F EastWest Corporate Center, 5th Avenue corner 23rd St., Bonifacio Global City, Taguig City | Telephone Numbers: (02) 85753888 local 3020/3037 | Website: www.eastwestbanker.com. For inquiries or complaints, you may contact EastWest Bank through our 24/7 Customer Service Hotline 8888-1700.

 Credit risk – Potential or actual losses arising from inability of borrower to pay principal and/or interest in a timely manner on loans, bonds and other debt securities.

These are the principal risk factors which may affect the performance of the Fund. If you would like more information before you invest, please consult the most recent Declaration of Trust (DOT). The rights and duties of the investor are in the DOT.

 The Fund employs a risk management policy based on duration. Duration measures the sensitivity of NAVPU to interest rate movements. As interest rates rise, bond prices fall. The higher the duration, the more the NAVPU will fluctuate in relation to changes in interest rates.

FUND PERFORMANCE AND STATISTICS AS OF 30 OCTOBER 2020 (Purely for reference purposes and is not a guarantee of future results) NAVPU Graph



	Cumulative Return			Annualiz	ed Return
	1Mo	YTD	1Yr	3Yrs	5Yrs
Fund	0.00%	3.42%	3.68%	2.96%	2.23%
Benchmark****	-0.02%	1.66%	1.81%	NA	NA

NAVPU over the past 12 mon	ths
Highest	145.1164
Lowest	133.5232
Key Statistics	
Weighted Ave. Duration	2.13
Volatility, Past 1 Year*	0.00214
Sharpe Ratio**	0.91
Information Ratio***	0.25
Portfolio Composition (%)	
Government Securities	50.58
Cash	20.91
Corporate Bonds	28.51
Total	100.00
	_

21.21

11.98

11.88

11.53

10.84

Top Five Holdings (%)

ROP 24

ROP 21

ROP 25

PSALM 24

TD - Other Bank

	*Volatility measures the de	egree to which the Fund fluctuates of	on a daily basis vis-à-vis its ave	erage return over a period of time.
--	-----------------------------	---------------------------------------	------------------------------------	-------------------------------------

^{**}Sharpe Ratio is used to characterize how well the return of a Fund compensates the investor for the level of risk taken. The higher the number, the better.

OTHER DISCLOSURES

RELATED PARTY TRANSACTIONS. The Fund has deposits with EastWest Bank amounting to \$472.364 thousand. The investment outlets were approved by the Board of Directors. Moreover, all related party transactions are conducted on a best execution and arm's length basis.

OUTLOOK AND STRATEGY. US economy grew by 33.1% in the third quarter after easing lockdown restrictions. However, the path to recovery above pre-pandemic levels is not yet clear as virus infections remain high and much-awaited stimulus package stalls in Congress. Low US Treasury yields persist as policy rate guidance is projected to be near zero until 2023. The Fund looks to invest in liquid securities and maintain portfolio duration within acceptable limits. PROSPECTIVE INVESTMENTS. The Fund's prospective investments include securities issued by or guaranteed by the Philippine government, marketable fixed income securities issued or guaranteed by corporations and traded in an organized exchange, securities issued or guaranteed by any government of foreign country or any political subdivision of foreign country, securities issued or guaranteed by any supranational entity, loans traded in an organized exchange, savings and time deposits in any bank of financial institution, and other tradable investment outlets categories as the BSP may allow.

^{***}Information Ratio measures reward-to-risk efficiency of the portfolio relative to the benchmark. The higher the number, the higher the reward per unit of risk.

^{****}New benchmark approved October 31, 2019



EASTWEST PHILEQUITY FEEDER FUND KEY INFORMATION AND INVESTMENT DISCLOSURE STATEMENT

For the Month 30 October 2020

FUND FACTS

Classification:	Equity Feeder Fund	Net Asset Value per Unit (NAVpU):	Php 834.2033
Launch Date:	October 29, 2014	Total Fund NAV:	Php 227.834 million
Min. Initial Investment:	Php10,000.00	Dealing Day:	Daily, up to 12 noon
Min. Additional Investment:	Php1,000.00	Redemption Settlement:	4 banking days from date of redemption
Min. Holding Period:	30 calendar days	Early Redemption Charge:	Php500 or 0.25% of the redemption amount, whichever is higher
Applicable Tax:	20% final tax on interest income from fixed income, money market investments	Valuation:	Marked-to-Market
FEES*			

*Ratio of expense to the quarter's average daily net asset value.

Trustee Fee:	Custodianship Fee:	External Audit Fee:	Other Fees:
0.086114%	0.000068%	0.00000%	0.00000%
EastWest Bank - Trust Division	PEFI	SGV	

INVESTMENT OBJECTIVE AND STRATEGY

The Fund, operating as a feeder fund, intends to achieve for its participants long-term capital appreciation through investing primarily in a portfolio of listed Philippine equities. The Fund aims to match or exceed the return of the Philippine Stock Exchange Index (PSEi). Toward this end, the Fund shall invest all or substantially its assets in the Philequity Fund, Inc.

CLIENT SUITABILITY

Client profiling process should be performed prior to participating in the Fund to guide the prospective investor if the Fund is suited to his/her investment objectives and risk tolerance. Clients are advised to read the Declaration of Trust/Plan Rules of the Fund, which may be obtained from the Trustee, before deciding to invest.

• The Fund is suitable for investors who: (a) have high risk appetite; and (b) are looking for capital growth over an investment time horizon of at least 5 years through a managed portfolio of equity securities.

KEY RISKS AND RISK MANAGEMENT

You should not invest in this Fund if you do not understand or are not comfortable with the accompanying risks.

- The target fund, Philequity Fund, employs a risk management policy based on appropriate diversification of investments intended to generate long term appreciation of the Fund.
- Investors may not get back the value of their original investment upon redemption.
- The value of the Fund may rise or fall. You may lose some or all of your investment depending on the performance of the underlying securities. Factors that may affect the performance of these securities include, without limitation, market risks, fluctuations in interest rates, political instability, exchange controls, changes in taxation and foreign investment policies. Some of the key risks associated with the Fund are described below:
 - Counterparty risk -- Potential or actual losses arising from risks particular to a feeder fund arrangement, as the fund is significantly dependent upon the target fund's communicated investment strategy including excessive concentration as well as timing of data transmittal.
 - Market risk Potential or actual losses arising from adverse changes in market prices of securities.
 - Liquidity Risk Potential or actual losses arising from the Fund's inability to convert its assets into cash immediately at minimal cost.
- ❖ THE UIT FUND IS NOT A DEPOSIT AND IS NOT INSURED BY THE PHILIPPINE DEPOSIT INSURANCE CORPORATION (PDIC).
- THE RETURNS CANNOT BE GUARANTEED AND HISTORICAL NAVPU IS FOR ILLUSTRATION OF NAVPU MOVEMENTS / FLUCTUATIONS ONLY.
- WHEN REDEEMING, THE PROCEEDS MAY BE WORTH LESS THAN THE ORIGINAL INVESTMENT AND ANY LOSSES WILL BE SOLELY FOR THE ACCOUNT OF THE CLIENT.
- ❖ THE TRUSTEE IS NOT LIABLE FOR ANY LOSS UNLESS UPON WILLFUL DEFAULT, BAD FAITH OR GROSS NEGLIGENCE.

EastWest Bank – Trust Division, 3F EastWest Corporate Center, 5th Ave. cor. 23rd St., Bonifacio Global City Taguig. Telephone Numbers: (02) 575-3888 local 3020/3037 Website: www.eastwestbanker.com. For inquiries or complaints, you may contact EastWest Bank through our 24/7 Customer Service Hotline 888-1700.

These are the principal risk factors which may affect the performance of the Fund. If you would like more information before you invest, please consult the most recent Declaration of Trust (DOT). The rights and duties of the investor are in the DOT.

NAVPU over the past 12 months

1,080.0790

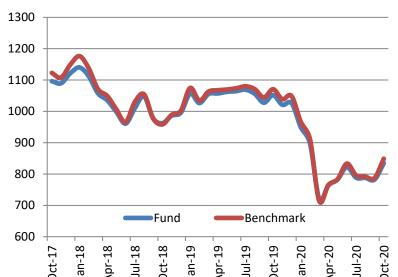
644.3890

Highest

Lowest

FUND PERFORMANCE AND STATISTICS AS OF 30 OCTOBER 2020

(Purely for reference purposes and is not a quarantee of future results) NAVPU Graph



7.84%

-19.08%

1200	+	_												Key Statistics	
1100	7													Volatility, Past 1 Year*	0.017609
									A	1				Sharpe Ratio**	0.00
1000	+				V					$ar{}$				Information Ratio***	0.01
900										\dashv				Portfolio Composition (%)	
800	+											^	J	PhilEquity Fund	100.00
700	-				■Fun	4			nchm	ark	V_			PhilEquity Fund Top Ten Holdings (%)	
600					-i uiii	u		- DCI	ICIIII	Idik				SM Investments Corp.	13.42
000	.7	∞.	∞.	∞.	∞.	_ _	6.	ف	_ 	0	0.	0		SM Prime Holdings, Inc.	8.92
	Oct-17	Jan-18	Apr-18	Jul-18	Oct-18	Jan-19	Apr-19	Jul-19	Oct-19	Jan-20	Apr-20	Jul-20	Oct-20	Ayala Corporation	7.56
	ŏ	Ъ	Ā	≍	ŏ	Г	Ā	=	ŏ	Ъ	Ā	=	ŏ	Ayala Land, Inc.	6.57
														JG Summit Holdings, Inc.	5.06
														Bank of the Philippine Islands	5.02
														Universal Robina Corporation	4.94
Returns							Cur	mulat	tive				Annualized	BDO Unibank, Inc.	4.67
					11	Мо	•	YTD		1	Yr		3Yr	_ PLDT, Inc.	4.29
														_ International Container Terminal	
Fund					6.6	55%	-18	8.739	%	-20.	70%		-23.91%	Services, Inc.	4.06

^{-20.72%} *Volatility measures the degree to which the Fund fluctuates on a daily basis vis-à-vis its average return over a period of time.

OTHER DISCLOSURES

Benchmark

RELATED PARTY TRANSACTIONS. The Fund's target fund (PhilEquity Fund, Inc.) has holdings of Filinvest Land Inc. and East West Banking Corporation shares of stocks.

-24.40%

OUTLOOK AND STRATEGY COVID-19 cases in the Philippines topped 370,000 at the end of the month as the pandemic continues to spread globally. President Duterte kept Metro Manila under general community guarantine status, but eased some lockdown rules. Local and international travel was allowed at a limited capacity and certain non-essential businesses are able to operate at full capacity. The reopening of the businesses is extremely crucial as the economy attempts to rebound from a recession. As more restrictions are eased, expect the market to rally as corporate earnings recover.

PROSPECTIVE INVESTMENT. The Fund's prospective investments, depending on availability and market development, may include but are not limited to, PhilEquity Fund, Time Deposits, Government Securities and tradable fixed income securities issued by local financial institutions or private corporations. Investment in the PhilEquity Fund may amount up to 100% of total assets but shall not fall below 90% of total assets of the Fund.

PROSPECTIVE INVESTMENT. The Fund's prospective investments, depending on availability and market development, may include but are not limited to, PhilEquity Fund, Time Deposits, Government Securities and tradable fixed income securities issued by local financial institutions or private corporations. Investment in the PhilEquity Fund may amount up to 100% of total assets but shall not fall below 90% of total assets of the Fund.

^{**}Sharpe Ratio is used to characterize how well the return of a Fund compensates the investor for the level of risk taken. The higher the number, the better.

^{***}Information Ratio measures reward-to-risk efficiency of the portfolio relative to the benchmark. The higher the number, the higher the reward per unit of risk.



EASTWEST PSEI TRACKER FUND KEY INFORMATION AND INVESTMENT DISCLOSURE STATEMENT

For the Month 30 October 2020

FUND FACTS

Classification:	PSEi Tracker Fund	Net Asset Value per Unit (NAVpU):	Php 90.6223
Launch Date:	December 1, 2015	Total Fund NAV:	Php 2,678.6471 million
Min. Initial Investment:	Php10,000.00	Dealing Day:	Daily, up to 12 noon
Min. Additional Investment:	Php1,000.00	Redemption Settlement:	4 banking days from date of redemption
Min. Holding Period:	30 calendar days	Early Redemption Charge:	Php500 or 0.25% of the redemption amount, whichever is higher
Applicable Tax:	20% final tax on interest income from fixed income, money market investments	Valuation:	Marked-to-Market

FEES*

Trustee Fee:	Custodianship Fee:	External Audit Fee:	Other Fees:
0.064465%	0.025451%	0.00000%	0.00048%
EastWest Bank - Trust Division	LAND BANK	SGV	

^{*}Ratio of expense to the quarter's average daily net asset value.

INVESTMENT OBJECTIVE AND STRATEGY

The Fund seeks to achieve investment returns that track the performance of the Philippine Stock Exchange Index (PSEi) by investing in a diversified portfolio of stocks comprising the PSEi in the same weights as the index. The Fund will be passively managed by EW Trust Division.

CLIENT SUITABILITY

Client profiling process should be performed prior to participating in the Fund to guide the prospective investor if the Fund is suited to his/her investment objectives and risk tolerance. Clients are advised to read the Declaration of Trust/Plan Rules of the Fund, which may be obtained from the Trustee, before deciding to invest.

• The Fund is ideal for investors who: (a) have high risk appetite; and (b) are looking for capital growth with a long-term investment horizon of at least ten (10) years.

KEY RISKS AND RISK MANAGEMENT

You should not invest in this Fund if you do not understand or are not comfortable with the accompanying risks.

- Investors may not get back the value of their original investment upon redemption.
- The value of the Fund may rise or fall. You may lose some or all of your investment depending on the performance of the underlying securities. Factors that may affect the performance of these securities include, without limitation, market risks, fluctuations in interest rates, political instability, exchange controls, changes in taxation and foreign investment policies. Some of the key risks associated with the Fund are described below:
- ❖ THE UIT FUND IS NOT A DEPOSIT AND IS NOT INSURED BY THE PHILIPPINE DEPOSIT INSURANCE CORPORATION (PDIC).
- ❖ THE RETURNS CANNOT BE GUARANTEED AND HISTORICAL NAVPU IS FOR ILLUSTRATION OF NAVPU MOVEMENTS / FLUCTUATIONS ONLY.
- ❖ WHEN REDEEMING, THE PROCEEDS MAY BE WORTH LESS THAN THE ORIGINAL INVESTMENT AND ANY LOSSES WILL BE SOLELY FOR THE ACCOUNT OF THE CLIENT.
- ❖ THE TRUSTEE IS NOT LIABLE FOR ANY LOSS UNLESS UPON WILLFUL DEFAULT, BAD FAITH OR GROSS NEGLIGENCE.

EastWest Bank – Trust Division, 3F EastWest Corporate Center, 5th Ave. cor. 23rd St., Bonifacio Global City Taguig. Telephone Numbers: (02) 575-3888 local 3020/3037 Website: www.eastwestbanker.com. For inquiries or complaints, you may contact EastWest Bank through our 24/7 Customer Service Hotline 888-1700.

- Market risk Potential or actual losses arising from adverse changes in market prices of securities.
- Liquidity risk Potential or actual losses arising from the Fund's inability to convert its assets into cash immediately at minimal cost.
- Index Tracking risk Potential or actual losses arising from not being able to achieve a level of return that matches the index being tracked by the fund.
- These are the principal risk factors which may affect the performance of the Fund. If you would like more information before you invest, please consult the most recent Declaration of Trust (DOT). The rights and duties of the investor are in the DOT.

FUND PERFORMANCE AND STATISTICS AS OF 30 OCTOBER 2020 (Purely for reference purposes and is not a guarantee of future results)

NAVPU Graph 120 115 110 105 100 95 90 85 80 75 Fund Benchmark 70 Ct. 20 Ct. 2

Returns		Cumulative		Annualized
	1Mo	YTD	1Yr	3Yr
Fund	7.78%	-18.43%	-20.04%	-22.78%
Benchmark	7.84%	-19.08%	-20.72%	-24.40%

NAVPU over the past 12 months	
Highest	116.6944
Lowest	66.5939

Key Statistics	
Volatility, Past 1 Year*	0.019950
Sharpe Ratio**	0.02
Tracking Error***	0.0007

Top Ten Holdings (%)	
SM Investments Corporation	17.13
SM Prime Holdings, Inc.	11.16
Ayala Land, Inc.	8.51
Ayala Corporation	7.01
J.G. Summit Holdings, Inc.	6.15
BDO Unibank, Inc.	5.46
Bank of the Philippine Islands	5.07
Universal Robina Corporation	4.35
Aboitiz Equity Ventures, Inc.	3.75
International Container Terminal	
Services, Inc.	3.66

^{*}Volatility measures the degree to which the Fund fluctuates on a daily basis vis-à-vis its average return over a period of time.

OTHER DISCLOSURES

RELATED PARTY TRANSACTIONS. The Fund has deposits with EastWest Bank amounting to P14.23 million. These investment outlets were approved by the Board of Directors. Likewise, all related party transactions are conducted on best execution and arm's length basis.

OUTLOOK AND STRATEGY. COVID-19 cases in the Philippines topped 370,000 at the end of the month as the pandemic continues to spread globally. President Duterte kept Metro Manila under general community quarantine status, but eased some lockdown rules. Local and international travel was allowed at a limited capacity and certain non-essential businesses are able to operate at full capacity. The reopening of the businesses is extremely crucial as the economy attempts to rebound from a recession. As more restrictions are eased, expect the market to rally as corporate earnings recover.

PROSPECTIVE INVESTMENT. The Fund's prospective investments, depending on availability and market development, may include but are not limited to, stocks in the Philippine Stock Exchange Index, Time Deposits, Government Securities and tradable fixed income securities issued by local financial institutions or private corporations.

^{**}Sharpe Ratio is used to characterize how well the return of a Fund compensates the investor for the level of risk taken. The higher the number, the better.

^{***}Tracking error is a measure of the deviation of the Fund's returns from the benchmark. The lower the number, the better.



0.004097%

EASTWEST BANKING CORPORATION

EASTWEST S&P 500 INDEX EQUITY FEEDER FUND KEY INFORMATION AND INVESTMENT DISCLOSURE STATEMENT

For the Month 30 October 2020

FUND FACTS

Classification:	Equity Feeder Fund	Net Asset Value per Unit (NAVpU):	USD 115.5273		
Launch Date:	April 23, 2020	Total Fund NAV:	USD 1.1270 million		
Min. Initial Investment:	USD 500.00	Dealing Day:	Daily, up to 12 noon		
Min. Additional Investment:	USD 200.00	Redemption Settlement:	5 banking days from date of redemption		
Min. Holding Period:	30 calendar days	Early Redemption Charge:	USD 10 or 0.25% of the redemption amount, whichever is higher		
Applicable Tax:	15% final tax on interest income from fixed income, money market investments, 30% withholding tax on target fund's dividends	Valuation:	Marked-to-Market		
FEES*					
Trustee Fee:	Custodianship F	ee: External Audit Fee:	Other Fees:		

^{*}Ratio of expense to the quarter's average daily net asset value.

INVESTMENT OBJECTIVE AND STRATEGY

0.043048%

EastWest Bank - Trust Division

The Fund, operating as a feeder fund, intends to achieve for its investors long-term capital appreciation through investing primarily in a portfolio of listed United States of America equities. The Fund aims to match or exceed the return of the S&P 500 (SPX). Toward this end, the Fund shall invest all or substantially its assets in the iShares Core S&P 500 Exchange Traded Fund (ETF).

xxxx%

SGV

xxxx%

CLIENT SUITABILITY

Client profiling process should be performed prior to participating in the Fund to guide the prospective investor if the Fund is suited to his/her investment objectives and risk tolerance. Clients are advised to read the Declaration of Trust/Plan Rules of the Fund, which may be obtained from the Trustee, before deciding to invest.

• The Fund is suitable for investors who: (a) have high risk appetite; and (b) are looking for capital growth over an investment time horizon of at least 5 years through a managed portfolio of equity securities.

KEY RISKS AND RISK MANAGEMENT

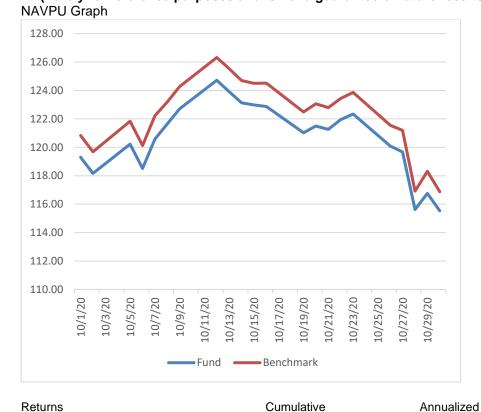
You should not invest in this Fund if you do not understand or are not comfortable with the accompanying risks.

- The target fund, iShares Core S&P 500 Exchange Traded Fund, employs a risk management policy based on appropriate diversification of investments intended to generate long term appreciation of the Fund.
- Investors may not get back the value of their original investment upon redemption.
- The value of the Fund may rise or fall. You may lose some or all of your investment depending on the performance of the underlying securities. Factors that may affect the performance of these securities include, without limitation, market risks, fluctuations in interest rates, political instability, exchange controls, changes in taxation and foreign investment policies. Some of the key risks associated with the Fund are described below:
- ❖ THE UIT FUND IS NOT A DEPOSIT AND IS NOT INSURED BY THE PHILIPPINE DEPOSIT INSURANCE CORPORATION (PDIC).
- ❖ THE RETURNS CANNOT BE GUARANTEED AND HISTORICAL NAVPU IS FOR ILLUSTRATION OF NAVPU MOVEMENTS / FLUCTUATIONS ONLY.
- WHEN REDEEMING, THE PROCEEDS MAY BE WORTH LESS THAN THE ORIGINAL INVESTMENT AND ANY LOSSES WILL BE SOLELY FOR THE ACCOUNT OF THE CLIENT.
- **❖ THE TRUSTEE IS NOT LIABLE FOR ANY LOSS UNLESS UPON WILLFUL DEFAULT, BAD FAITH OR GROSS NEGLIGENCE.**

EastWest Bank – Trust Division, 3F EastWest Corporate Center, 5th Ave. cor. 23rd St., Bonifacio Global City Taguig. Telephone Numbers: (02) 575-3888 local 3020/3037 Website: www.eastwestbanker.com. For inquiries or complaints, you may contact EastWest Bank through our 24/7 Customer Service Hotline 888-1700.

- Counterparty risk -- Potential or actual losses arising from risks particular to a feeder fund arrangement, as the fund is significantly dependent upon the target fund's communicated investment strategy including excessive concentration as well as timing of data transmittal.
- Market risk Potential or actual losses arising from adverse changes in market prices of securities.
- Liquidity Risk Potential or actual losses arising from the Fund's inability to convert its assets into cash immediately at minimal cost.
- These are the principal risk factors which may affect the performance of the Fund. If you would like more
 information before you invest, please consult the most recent Declaration of Trust (DOT). The rights and duties of
 the investor are in the DOT.

FUND PERFORMANCE AND STATISTICS AS OF 30 OCTOBER 2020 (Purely for reference purposes and is not a guarantee of future results)



Lowest 100.000 Key Statistics Volatility, Past 1 Year* N// Sharpe Ratio** N// Information Ratio*** N// Portfolio Composition (%) 99.16% iShares Core S&P 500 ETF 99.16% TD- Own Bank 0.84% iShares Core S&P 500 ETF 5.729 Apple Inc 6.469 Microsoft Corp 5.729 Amazon.com, Inc. 4.829 Facebook Inc A 2.419 Alphabet Inc A 1.839 Alphabet Inc Class C 1.799 Berkshire Hathaway Inc B 1.439 Johnson & Johnson 1.289 Procter & Gamble 1.229	NAVPU over the past 12 months	
Key Statistics Volatility, Past 1 Year* Sharpe Ratio** Information Ratio*** Portfolio Composition (%) iShares Core S&P 500 ETF TD- Own Bank iShares Core S&P 500 ETF Top Ten Holdings (%) Apple Inc Microsoft Corp Amazon.com, Inc. Facebook Inc A Alphabet Inc A Alphabet Inc Class C Berkshire Hathaway Inc B Johnson & Johnson Procter & Gamble Vivial Year* N// N// Portfolio Composition (%) 99.16% 0.84% 6.46% 0.84% 1.46% 0.84% 1.79% 1.79% 1.79% 1.28% 1.43% 1.22% 1.22%	Highest	127.2600
Volatility, Past 1 Year* N// Sharpe Ratio** N// Information Ratio*** N// Portfolio Composition (%) 99.16% iShares Core S&P 500 ETF 99.16% TD- Own Bank 0.84% iShares Core S&P 500 ETF 6.46% Top Ten Holdings (%) 5.72% Apple Inc 6.46% Microsoft Corp 5.72% Amazon.com, Inc. 4.82% Facebook Inc A 2.41% Alphabet Inc A 1.83% Alphabet Inc Class C 1.79% Berkshire Hathaway Inc B 1.43% Johnson & Johnson 1.28% Procter & Gamble 1.22%	Lowest	100.0000
Sharpe Ratio** N// Information Ratio*** N// Portfolio Composition (%) 99.16% iShares Core S&P 500 ETF 99.16% TD- Own Bank 0.84% iShares Core S&P 500 ETF 6.46% Top Ten Holdings (%) 5.72% Apple Inc 6.46% Microsoft Corp 5.72% Amazon.com, Inc. 4.82% Facebook Inc A 2.41% Alphabet Inc A 1.83% Alphabet Inc Class C 1.79% Berkshire Hathaway Inc B 1.43% Johnson & Johnson 1.28% Procter & Gamble 1.22%	Key Statistics	
Information Ratio*** N// Portfolio Composition (%) iShares Core S&P 500 ETF TD- Own Bank	Volatility, Past 1 Year*	N/A
Portfolio Composition (%) iShares Core S&P 500 ETF 99.16% 0.84% iShares Core S&P 500 ETF Top Ten Holdings (%) Apple Inc 6.46% Microsoft Corp 5.72% Amazon.com, Inc. 4.82% Facebook Inc A 2.41% Alphabet Inc A 1.83% Alphabet Inc Class C 1.79% Berkshire Hathaway Inc B 1.43% Johnson & Johnson 1.28% Procter & Gamble 1.22% Procter & Gamble 1.22%	Sharpe Ratio**	N/A
iShares Core S&P 500 ETF TD- Own Bank iShares Core S&P 500 ETF Top Ten Holdings (%) Apple Inc Microsoft Corp 5.72% Amazon.com, Inc. Facebook Inc A Alphabet Inc A 1.83% Alphabet Inc Class C Berkshire Hathaway Inc B Johnson & Johnson Procter & Gamble 99.16% 0.84% 6.46% 1.84% 1.84% 1.84% 1.85% 1.79% 1.79% 1.79% 1.28% 1.22% 1.22%	Information Ratio***	N/A
TD- Own Bank 0.84% iShares Core S&P 500 ETF 1 Top Ten Holdings (%) 6.46% Apple Inc 6.46% Microsoft Corp 5.72% Amazon.com, Inc. 4.82% Facebook Inc A 2.41% Alphabet Inc A 1.83% Alphabet Inc Class C 1.79% Berkshire Hathaway Inc B 1.43% Johnson & Johnson 1.28% Procter & Gamble 1.22%	Portfolio Composition (%)	
TD- Own Bank 0.84% iShares Core S&P 500 ETF 1 Top Ten Holdings (%) 6.46% Apple Inc 6.46% Microsoft Corp 5.72% Amazon.com, Inc. 4.82% Facebook Inc A 2.41% Alphabet Inc A 1.83% Alphabet Inc Class C 1.79% Berkshire Hathaway Inc B 1.43% Johnson & Johnson 1.28% Procter & Gamble 1.22%	iShares Core S&P 500 FTF	99.16%
Top Ten Holdings (%) Apple Inc 6.46% Microsoft Corp 5.72% Amazon.com, Inc. 4.82% Facebook Inc A 2.41% Alphabet Inc A 1.83% Alphabet Inc Class C 1.79% Berkshire Hathaway Inc B 1.43% Johnson & Johnson 1.28% Procter & Gamble 1.22%		
Berkshire Hathaway Inc B 1.43% Johnson & Johnson 1.28% Procter & Gamble 1.22%	Apple Inc Microsoft Corp Amazon.com, Inc. Facebook Inc A	6.46% 5.72% 4.82% 2.41% 1.83%
	Berkshire Hathaway Inc B Johnson & Johnson	1.79% 1.43% 1.28% 1.22%
NVIDIA COM	Nvidia Corp	1.19%

	1Mo	YTD	1Yr	3Yr
Fund	-2.52%	N/A	N/A	N/A
Benchmark	-2.77%	0.92%	7.65%	27.10%

Volatility measures the degree to which the Fund fluctuates on a daily basis vis-à-vis its average return over a period of time.

OTHER DISCLOSURES

RELATED PARTY TRANSACTIONS. The Fund has deposits with EastWest Bank amounting to USD 9,488. These investment outlets were approved by the Board of Directors. Likewise, all related party transactions are conducted on best execution and arm's length basis. OUTLOOK AND STRATEGY US President Trump managed to recover from COVID-19 after testing positive in early October. This is a major setback for the president ahead of the crucial November presidential election where he trails Democratic nominee Joe Biden in the polls. Investors took a risk off stance after President Trump mentioned that he will contest the election if he loses and called mail-in voting fraudulent. Expect world equities to rally if there is a clear winner in the US election as this removes a key headwind for investors. PROSPECTIVE INVESTMENT. The Fund's prospective investments, depending on availability and market development, may include but are not limited to, iShares Core S&P 500 ETF, Time Deposits, Government Securities and tradable fixed income securities issued by local financial institutions or private corporations. Investment in the iShares Core S&P 500 ETF may amount up to 100% of total assets but shall not fall below 90% of total assets of the Funds.

^{**}Sharpe Ratio is used to characterize how well the return of a Fund compensates the investor for the level of risk taken. The higher the number, the better.

^{***}Information Ratio measures reward-to-risk efficiency of the portfolio relative to the benchmark. The higher the number, the higher the reward per unit of risk.